Faculty-Instructor Resource Guide



Welcome to PPCC!

We are so glad you decided to join the talented faculty and staff at Pikes Peak Community College. Our mission as a college is "Students Succeed at PPCC." We believe that in order for students to succeed, our faculty need to be prepared with the proper tools and resources to foster success in the classroom from day one.

This resource guide is a vital tool for your success. It contains information from many of the departments, divisions and services here at the school. We hope you will consider it your first stop when you have a question or concern. It is designed to serve as a road map to guide you along the way.

As with any printed document, there are bound to be errors and omissions. If you find an error, please contact that specific department to let them know so they can update their content. The most current, electronic version of this document is housed in the Resources section of the Center for Excellence in Teaching and Learning LibGuide. (libguides.ppcc.edu/cetl)

We look forward to working with you to ensure student success as well as your own.



Faculty Instructor Resource Guide

Table of Contents

Work Duties	Semester Checklist	
	Faculty Procedures	
Student Resources	ACCESSibility Services Advising	43 44-45 46 47, 48 49 50
Pedagogy	Center for Excellence in Teaching & Learning Classroom Community Builders Icebreakers High Impact Practices (HIPS). Service Learning Syllabi Best Practices	56 57 58–59 60
Campus Resources	Bookstore	64 65
Faculty Resources	Academic Calendar Open Educational Resources (OER) Adjunct Advancement Program Faculty Senate Dean of Students eLearning Fitness Center Human Resource Services Safety & Emergency Preparedness Title IX	



Work Duties

Semester Checklist

Before the Semester Starts	Create your syllabi; see https://www.ppcc.edu/syllabus If required by dept., get syllabi approved by dept. chair or lead instructor Upload your syllabi to your PPCC Online Campus (D2L) course shell(s) Upload your syllabi to your division shell Upload your syllabi to your department shell (if applicable) Create Sign-in sheets Set up Attendance in PPCC Online Campus (D2L) Set up Gradebook in PPCC Online Campus (D2L) Visit Classroom Login to Classroom Computer
The Week Before Classes Start	Attend Professional Development Keynote Speaker and Workshops
Before Classes Start	Print Out Class Lists
First Week of Class	Take Attendance Go over Syllabi, Course Requirements, Course Expectations Give students a chance to participate in the class, ask questions Introduce course material and meet for the full class period. This sets the tone for the course and lets students know you are excited to be teaching them. Submit No Shows (to myPPCC and PPCC Online Campus Division shell)
Second Week Before Census/Drop Date	Have students submit at least one assignment Grade the assignment so students know what to expect
After Census/ Drop Date	Double-check class list, no shows removed, students attending are enrolled
Third Week of Classes	Knowing student names by week 3 is essential for student retention
Fourth Week of Classes	This is a great time to introduce the final project for your course and start scaffolding the assignment. Setting up milestones for big projects aids student success.

Semester Checklist

Fifth & Sixth Week of Classes	Research shows that week six is crucial for student retention. Make sure students are excited about your week six activity!
	Student engagement is important. Are your students actively participating in your class? Implement ideas from Elizabeth Barkley's book "Student Engagement Techniques," available for checkout from the CETL section in the PPCC library.
Eighth Week of Classes	Feedback is a crucial component of the learning process. Now is a great time to ensure that your student's grades are current. This allows them to set goals for the last half of the semester.
Eleventh Week of Classes	Two thirds of the way through and our students are feeling it. Consider a field trip, a group exercise or something out of the ordinary this week. Remind students they can come talk to you if they are struggling or need help.
Twelfth Week of Classes	This is a great week to have students turn in a rough draft of their final project. Scaffolding the project guides students along the way and allows you to monitor their progress. The Withdraw Date is coming. Make sure student grades are current so they can make informed decisions.
Thirteenth Week of Classes	Registration for next semester should be open by now. Talk with students about what courses follow yours. Encourage them to register early.
Fourteenth Week of Classes	Review, review. Assess where your students are in regard to the course content. Assist them in preparing for their final exam or project. Student evaluations are open. Remind students to participate in this opportunity to have their voices heard.
Fifteenth Week of Classes	Give students an opportunity to reflect on what they have learned in your class. Honor the community you have built by allowing time for students to say good-bye to you and to one another.
End of Semester	Submit final grades and attendance to Dashboard in myPPCC and PPCC Online Campus (D2L) Division shell

Supply Checklist

<u>Item needed</u>	Where to locate
Textbook	Ask your Department Chair
Syllabus	Ask your Department Chair *Math Only – Syllabus on shared (G) Drive or SharePoint (office.ppcc. edu)
S#	Human Resources • 502-2024
Outlook email	IT • 502-4800 or owa.cccs.edu
Class schedule and location	In myPPCC on the Dashboard (Faculty Detail Schedule)
Office supplies (dry erase markers, pens, etc)	Ask your Division Administrative staff
Keys	Facilities • 502-2800
Name tag	Ask your Division Administrative staff
How to upload syllabus to PPCC Online campus	Go to your Division shell or the CETL LibGuide for step by step guide
How to create a gradebook	Instruction in (D2L) Blog under Knowledge Base: https://ppcconline.blog/
Copy code	Go to Division Administrative staff

Notes:			





Business, Public Service & Social Sciences (BPS) ppcc.bpsstaff@ppcc.edu Centennial F-300 Rampart W-209 502-3300	Mara Pinell Dana Knight Jessica Tjaden Danielle White	Centennial Centennial Centennial Centennial	502-3132
Communications, Humanities, & Technical Studies (CHTS) ppcc.chtsstaff@ppcc.edu Centennial F-200 Downtown S-210	Hettie Myers Christanne Sandmore Laurie Taylor Marlene Leonis	Centennial Centennial Downtown Centennial	502-3176
Natural & Physical Sciences (NPSS) ppcc.npsstaff@ppcc.edu Centennial F-300 Rampart W-209 502-3336	Terri Aguero Tim Mazza Crystal Ritter	Centennial Centennial Centennial	502-3414
Math & English (ME) ppcc.mestaff@ppcc.edu Centennial F-200 •502-3600 Rampart W-119 • 502-3171	Cheri McLean Priscilla Ferris Cecilia Kruger Shanutel Lawrence Robert Romesburg Nadia Sue	Centennial/Rampart Centennial/Rampart Centennial/Rampart Centennial/Rampart Centennial/Rampart Centennial/Rampart	502-3298 502-3228 502-2475 502-2303
Medical Sciences (MS) ppcc.msstaff@ppcc.edu 1850 Cypress Semi Drive Colorado Springs, CO 80921 CHES•502-3450	Steve Grippo Christine Larez Andrea Casados Jacob Grodman	CHESCHESCHES	502-3451

Computer Logins and myPPCC Access

If you need help:

Logging In

Contact IT at 502-4800 option 3

or: (888) 800-9198

or visit: help.ppcc.edu

Working with D2L:

Try the eLearning Blog: https://ppcconline.blog/ or call the Help Desk

> at 502-4800 option 1

Campus Login:

This login gives you access to the computers on campus and your faculty email. Your user name is your S#.

Log in to myPPCC at ppcc.edu using S# & computer login password.

On the myPPCC Faculty tab:

,

On the Dashboard:

Faculty Tools

- Class rosters
- · Enter No Shows
- Enter Final Grades
- D2L access (Learning Management System)

Employee Tools

PPCC Email Link (first. Last@ppcc. edu address)

Office 365

- https://office.ppcc.edu
- · Username: first. Last@ppcc.edu
- Password: computer login password

D2L (also called PPCC Online Campus)

Every course you teach must have as a minimum your syllabus uploaded.

Your Division will have other items they consider important to upload under Content.

Faculty Quick Links

- Calendars
- · CETL Webpage

Professional Development and Training

On the myPPCC Faculty tab:

- eLearning Training (links to blog)
- · CETL Webpage

Alternate access to PPCC email:

https://owa.cccs.edu

Or

Log into myPPCC (the portal) and check email from there

Notes:

Educational Procedures

At PPCC, Educational Procedures are referred to as EPs.

These public documents outline the instructional processes and policies for the college. Our EPs are currently being revised. When you access them be sure to note the date they were posted.

To access the Educational Procedures:

https://www.ppcc.edu/instructionalservices/ep

or from the PPCC home page go to: About -> Instructional Services-> Educational Procedures

Information about course outlines and syllabi are links available on this webpage.



Commitment to Inclusive Excellence



Pikes Peak Community College Diversity, Equity, and Inclusion (DEI) Guiding Principles

Vision:

To strive for a more unified campus where all people are valued, treated fairly, and possess a sense of belonging.

Mission:

To support the success of all Pikes Peak Community College students, employees and other affiliates by exercising culturally responsive teaching and providing programs and events designed to create an inclusive campus environment that reflects and enriches the communities that we serve.

(PPCC Diversity Team, March 2017)

Pikes Peak Community College Commitment to Inclusive Excellence

Pikes Peak Community College (PPCC) is committed to serving the good of the community. We do this by educating people. We provide open access to higher education and a high quality learning environment in which students can realize new opportunities and gain critical, 21st century skills they need to succeed in the workforce or in further education. Teaching people how to work effectively with others, across boundaries, is central to our mission.

This begins with welcoming and valuing people for who they are and for the unique contributions each person adds to our campus. It also requires our faculty, staff and students to encounter, explore and understand a broad range of ideas and cultures. Our community college mission is inseparable from the ever-increasing diversity in our society: diverse and inclusive learning and working environments promote a free and open exchange of ideas; improve critical thinking, civic engagement and leadership skills; and deepen empathy and respect for those unlike ourselves. Our campus is enriched by a variety of voices and experiences.

Attracting, hiring and retaining a highly engaged workforce that reflects and supports the diversity of our student body are of central importance to our work. Other essential factors are expanding and strengthening opportunities for students to learn and succeed through culturally responsive instruction and diversity – infused course offerings. We ensure that diversity represents a process of continual learning and improvement by developing, cultivating and sustaining and organizational culture based on mutual respect, inquiry and civility.

(PPCC Diversity Team, October 2015)



Email as the official electronic means of communication procedure



Effective January 1, 2014

Position Statement

Email is considered the official electronic means of communication within Pikes Peak Community College. Pikes Peak Community College will utilize the assigned email addresses of faculty, staff and students to send electronic communications related to the business of the college and have an expectation that those emails will be read in a timely fashion.

Scope

This procedure applies to all persons employed by and all students enrolled at Pikes Peak Community College.

Procedure

- 1. Information Technology Support Services (ITSS) will assign faculty, staff and student email addresses. These email addresses will be the official emails for College-wide communications.
 - a. Faculty and Staff emails are Employee's Name first.last@ppcc.edu (plus # if more than one)
 - b. Student emails are filastname@student.cccs.edu (first initial last name)
- 2. Faculty should inform students of the best email (i.e., @ppcc.edu) for contacting the faculty member.
- 3. Faculty, staff and students are expected to check their official email on a regular basis.
- 4. Students may have their email electronically redirected to another email address, but do so at their own risk. PPCC is not responsible for how an outside provider handles email. Redirecting email does not eliminate the student's responsibility associated with email sent to the student's official email address.

Compliance with System President's Procedure

All persons employed by and all students enrolled at Pikes Peak Community College are required to comply with the System President's Procedure (SP) 3-125a "Electronic Communication Procedure" and System President's Procedure (SP) 3-125c "General Computer and Information System Procedure." In addition, students of the College are required to comply with System President's Procedure (SP) 4-32 "Student Email Acceptable Use Policy."



Contact Hours

It is imperative that all classes meet for the entirety of their scheduled class period. Faculty are not permitted to dismiss class early or cancel classes.

So you have 10 minutes left, now what? Rather than dismiss early, try:

- A quick review of what you've covered so far in this module.
- Ask students about what they are still unclear of (muddiest point.)
- Ask what they found most interesting or unexpected.
- · Preview the next class.
- Spend a few minutes getting to know more about students.
- Share how the material you covered impacts the world outside the classroom.

Late Grades, No Shows & COF

Late Grades

Late grades can have a negative impact for students and the college. If grades are not submitted by the deadline, it could impact a student's financial aid, veteran's benefits, or other financial assistance. A student may be required to pay back money or may not be able to receive future financial assistance. Also, students may not be able to register for their next semester. This is frustrating for students and can interfere with their success and ultimately graduation. Pikes Peak Community College depends on the retention and success of our students. Late grades can delay a student receiving their diploma.

LATE NO SHOWS COST MONEY

No Shows

The Records Office defines a late no show as being entered after the drop date for the part of term for the course. Late no shows can have a significant impact on a student for financial aid and records purposes. If a student receives financial aid and a no show is entered after the drop period, a student may have to repay any financial aid that was disbursed. The college must also reimburse the COF amount to College Assist for any late no shows in which the college has already received funding.

Late no shows cost the students and the college an average of \$30,000.00 a semester.

What is COF?

The College Opportunity Fund (COF), created by the Colorado Legislature and distributed by College Assist, provides a stipend to eligible undergraduate students. There are no income qualifications for COF and it is unrelated to financial aid. Undergraduate students enrolled at public colleges are eligible if they are classified as in-state students for tuition purposes and demonstrate lawful presence in the United States. This includes VA/military students, Olympic athletes, high school concurrent enrollment students, DACA, ASSET, and students on a visa.

The stipend pays a portion of a student's total in-state tuition when they attend a participating college and varies from year to year. Eligible undergraduate

students receive this benefit. Both new and continuing students are eligible for the stipend.

To receive this benefit, undergraduate students must create a COF account once at https://cof.college-assist.org/ and authorize the stipend each semester through their PPCC student portal.

Eligibility, account creation and authorization for any enrolled student can be confirmed by the Records office.

Qualifying students may use the stipend to discount the cost of eligible undergraduate classes. The stipend is paid on a per credit hour basis directly to the college at which the student is enrolled. Students are given the stipend for their first 145 credit hours. Hour extensions may be available on a case by case basis.

If a student drops a class or if a tuition appeal is granted during the same semester, the COF stipend is returned to College Assist. If a student withdraws, they keep the stipend and the credit hours are deducted from their total hours available.

If you have any further questions, contact the Records Office.



Check out the "How Do I...?" tab on the CETL Libguide at:

libguides.ppcc.edu/cetl

for detailed instructions and instructional videos on submitting your No Shows and Final Grades and uploading your Syllabus to PPCC Online Campus (D2L).

Syllabus

You can find detailed information and resources for building syllabi at https://www.ppcc.edu/syllabus.

Your syllabus should be uploaded into the Content Area of your PPCC class shells. You must also upload it to your division shell using the Assignments tool.

No Shows

No Shows must be entered in myPPCC and uploaded to the division shell in PDF format by 5 p.m. on the census date.

To submit your no shows:

- Enter No Shows into myPPCC
- Save No Shows in up-loadable PDF format
- Upload your PDF into the division shell in PPCC Online Campus (D2L)

Final Grades

Final Grades must be entered in myPPCC and uploaded to the division shell in PDF format by 5 p.m. on the due date.

For College Prep Classes, Last Date of Attendance is required for "D" and "F" grades.

Please note that PPCC recommends using Google Chrome to save No Shows and Final Grades from myPPCC as up-loadable PDFs.

Gradebook

All divisions require the use of the Gradebook feature in PPCC Online Campus. You can export your grades to a CSV or Excel file. This file will need to be uploaded to the division shell along with the final grades from myPPCC and attendance records.

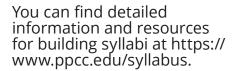
Notes:			



Visual Learner?

Find videos on how to upload your Syllabus, submit No Shows & Final Grades on the How Do I...? tab at:

libguides.ppcc.edu/cetl



Syllabi for all courses must be entered into the appropriate PPCC Online Campus (D2L) course shells.

- 1. Upload to course section shells for students.
- 2. Upload to division shell for record keeping.

Step by Step Instructions for Syllabus upload to Class Shell

- Login to ppcc.edu
- Choose the D2L icon
- Choose the appropriate class
- Under the Content tab add a Module.
- Name it "Important Documents" or "Welcome: Start Here"
- Use the Upload/Create button to upload the document
- Click on Upload Files.
- Choose My Computer, Upload, and select file and click open.
- Then Add selected File

Step by Step Instructions for adding the Syllabus to the Division Shell

- Login to ppcc.edu
- Choose the D2L icon
- Select your Division
- Under the Assignments tab, choose the appropriate semester's assignment folder (Read the titles carefully as multiple semesters and assignments will be seen here.)
- Upload the document and submit

As you prepare your syllabus, be sure to use the naming convention that your division requires. This might include the CRN number and section number for your course.

Submitting No Shows

The No Shows process has three steps:

- 1. Enter no shows into PPCC.edu
- 2. Save no shows as a .pdf
- Upload document into the division shell in PPCC Online Campus (D2L) Division shell

Entering No Shows in myPPCC

- · Login to PPCC.edu
- On the Dashboard, choose Post Final Grades/No Shows
- · Select current semester
- Choose a course from the menu
- If you have a student who did not attend class, enter a "0" in the column titled Attended Hours.
- Scroll to the end of the page to Submit
- While still on this page, use Control A, Control P (in Google Chrome) to save as a .pdf. Name the file with a course and section number such as COM115.129

Another option to prepare the upload would be to print a hard copy, scan it and save it to your desktop or thumb drive. Then upload it from there to the division D2L Assignment folder.

*You are responsible for checking the class roster after the census. It's a good idea to check the class roster again after one month into the term. If you know students are attending, but do not appear on your class roster, send them to the division office for assistance.

If a student attends after you marked them as a "No Show," work with your division/ department leadership to determine the best direction to take.

Even if all students "showed", you must still submit a no show grade roster for that class.

Step by Step Instructions for uploading into the Division shell

- Login to myPPCC
- Choose the D2L icon
- From Courses, choose the division shell
- Choose the Assignments tab
- Choose the appropriate semester's assignment folder
- Choose "Add a File" and upload the file document; then submit

You will receive an email with a confirmation that the file has been uploaded.

A video on how to submit No Shows on the 'How Do I...' tab at: libguides.ppcc. edu/cetl





If you have any questions, please contact your division administrative staff.

Notes:

Final Grades Overview & myPPCC

Final Grades* must be entered in myPPCC by 5:00 p.m. on due date

*Final Grades include both your myPPCC grades and the Excel gradebook you downloaded from PPCC Online Campus (D2L)

- Enter grades into myPPCC, PostFinal Grades/No Shows
- Submit grades from myPPCC and save as a .pdf document
- Export your gradebook from PPCC Online Campus (D2L) into an Excel file
- Upload both documents into the Division Shell in PPCC Online Campus (D2L)
- Some divisions also require attendance records to be uploaded to the division shell. Please check with your division for their requirements.

Step by Step Instructions for myPPCC.edu

- Login to myPPCC.edu
- From the Dashboard, choose Post Final Grades/No Shows
- Select current semester
- Choose a course from the menu
- Enter final grades for each student

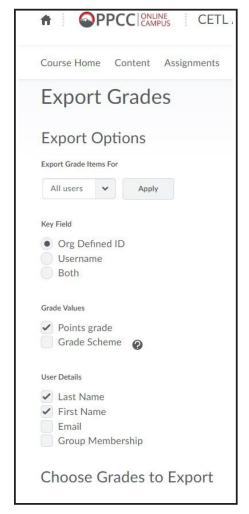
For College Prep Classes

Last Date of Attendance is required for "D" or "F" grades, and then submit.

From Google Chrome, control A control P will allow you to save the information into a .pdf document. Name the file your class's name e.g. ENG 121.101.

Notes:





Step by Step Instructions for GRADEBOOK

All divisions require the use of the Gradebook feature in PPCC Online Campus (D2L). To access the Gradebook, go to PPCC website and log on.

- Choose the D2L icon.
 In the grades tab of your PPCC
 Online Campus class, click on export (see screen shot).
- See the screenshot on the left for the export options.

Choose

- Org Defined ID
- · Points grade
- Last Name
- First Name
- · Assignments to include
- · Export grades to Excel

This file will need to be uploaded to the division shell along with the final grades from myPPCC and your attendance records.

Step by Step Instructions for uploading into the Division shell

- Login to PPCC.edu
- · Choose the D2L icon
- From Courses, choose the division shell
- Choose the Assignments tab
- Choose the appropriate semester's assignment folder
- Choose add a file and upload the file document; thensubmit

You will receive an email in D2L with a confirmation that the files have been uploaded.

EACH COURSE & SECTION MUST BE UPLOADED SEPARATELY.

If you have any questions regarding submitting grades to the PPCC Online Campus shell, please contact your division administrative staff.

A video on how to submit Final Grades is on the 'How Do I...' tab at: libguides.ppcc.edu/cetl



Email, Mailboxes, Cancellation & Substitute Policy

Email

The importance of checking your college email cannot be stressed enough. The main form of communication from the college occurs via email. You will receive department notices, division information, as well as college wide materials through your email. It is important to check your email routinely.

If you need instructions for accessing your college e-mail from home please contact the ITSS Help Desk at 719-502-4800.

Campus Mailboxes

If you teach at more than one campus be aware you have a mailbox at EACH campus. Please check your mailboxes on a regular basis. Not only do staff and administration send you mail but students sometimes leave coursework and other documents for you in your mailbox. Student Support Services sends time sensitive materials through intercampus mail that require your documentation. Other offices at the college use the mail system as well.

Class Cancellation and Substitute Policy

The college discourages class cancellations. Only the president of PPCC can cancel classes due to weather. If you need to miss a class, you will need to arrange for a substitute. Please contact your Department Chair to determine their procedure for scheduling subs. Many have created sub lists. Have your lesson plans available for your sub.

In the event of last minute emergency, contact your Division office so they may put a sign on your classroom door for students.

All classes should meet for the entire class period. Faculty may not routinely release students early.

Division	Email	<u>Phone numb</u> er
BPS	ppcc.bpsstaff@ppcc.edu	719-502-3300
CHTS	ppcc.chtsstaff@ppcc.edu	719-502-3200
NPS	ppcc.npsstaff@ppcc.edu	719-502-3336
ME	ppcc.mestaff@ppcc.edu	719-502-3600
MS	ppcc.msstaff@ppcc.edu	719-502-3450

If campus is closed or delayed (please remember that <u>only Dr. Bolton can cancel</u> <u>or delay class due to weather</u>):

- Be aware that the college may issue Online Home Instruction for the day.
- You may want to tell your students in advance to watch D2L for a post from you with material you want them to review or complete and to check their PPCC e-mail for updates from the school.
- Instructors should consider having a backup plan if it looks like a closure or delay might be possible.
- Post any instructions for your students in your online shell prior to normal class time in the Announcements section.
- If you don't have time to post all of what you want, post an announcement telling them when content will be available.
- Give students one week to complete materials assigned in this manner.
- In cases of making up lab content time, please work with your Associate Dean.



Contact

Dr. Patricia Diawara, Executive Director of Institutional Effectiveness | 502-2037 patricia.diawara@ppcc.edu

Campus • Room • Phone Centennial • A324g • 502-2037

Visit our Assessment Resource room at:

libguides.ppcc.edu/assessment

A Department-Centric Approach to Continuous Quality Improvement

What is assessment of student learning?

- Deciding what we want our students to learn upon completing a given course or program
- 2. Making sure students have multiple opportunities to learn and practice key learning outcomes
- 3. Asking students to demonstrate what they have learned through course-embedded assignments
- 4. Evaluating the extent to which students have achieved the desired learning outcomes
- 5. Using assessment results to confirm or improve student learning ("closing the loop")
- Documenting and communicating results, conclusions, and next steps on an annual basis

Why do we assess student learning?

- To confirm or improve student learning and educational quality
- To meet the requirements of our regional and specialized accrediting agencies.
- Our regional accrediting agency (the Higher Learning Commission) requires that we demonstrate a commitment to educational achievement and improvement through ongoing

Assessment of Student Learning & Research Activities

assessment of student learning.

Who is in charge of student learning assessment?

- Assessment of student learning is a collective responsibility. Broad involvement from instructional staff and administrators is required.
- Faculty and instructors play a key role in this process. They are responsible for measuring students' abilities to achieve desired learning outcomes and demonstrating how assessment results are being used to confirm or improve student learning.
- Associate Deans and Assessment Coaches are responsible for guiding the assessment process. This includes ensuring that assessment strategies adhere to best practices and making sure that these strategies are implemented with fidelity by all faculty/instructors involved.
- Administrative leaders (Deans, Associate Deans, Vice President of Instructional Services, and PPCC President) promote and support assessment efforts by i) reinforcing the importance of student learning assessment as a means to improve student learning and fulfill accreditation requirements, and ii) ensuring that departments have the resources they need to develop and implement effective assessment strategies.
- The Executive Director of Institutional Effectiveness works closely with instructional staff and administrators to facilitate the development, implementation, and monitoring of assessment activities.
- The Assessment Committee
 facilitates and supports the
 development and implementation
 of meaningful, data-driven, and
 interconnected assessment
 processes across the four
 academic divisions of the college.
- Non-instructional departments

(e.g. academic advising, tutoring services, library services) are involved in assessing what students learn as a result of participating in co-curricular activities. Through training and consultation services, the Committee for Assessment in Student Services (CASS) assists those departments in articulating meaningful and measurable outcomes, deploying effective assessment strategies, and interpreting, reporting, and using assessment results to continuously enhance students' learning experiences.

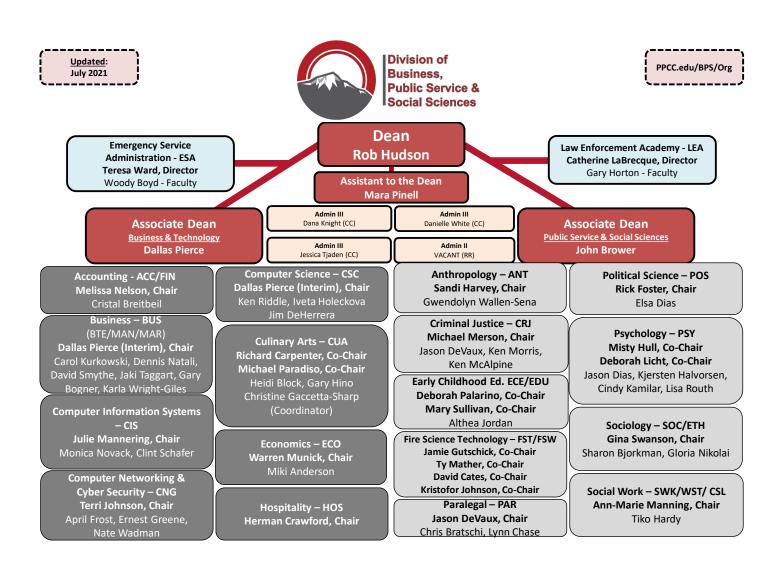
Research Activities

PPCC encourages and supports the scholarly endeavors of students faculty, and staff affiliated with the college. Pursuit of scholarly work and research often involves the use of human subjects for data collection and analysis. PPCC's Institutional review board (IRB) reviews human subjects research proposals to ensure that:

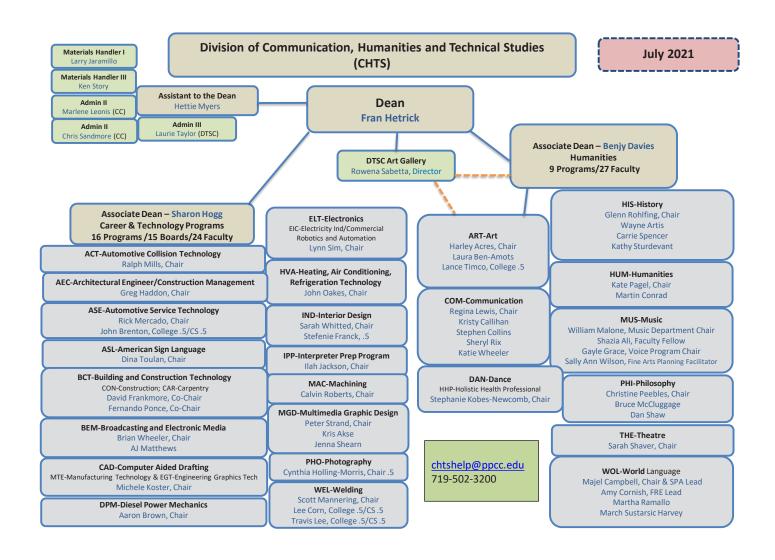
- the rights and welfare of human subjects used in research studies are protected.
- risks have been considered and minimized.
- the potential for benefit has been identified and maximized.
- all human subjects only volunteer to participate in research after being provided with legally effective informed consent.
- any research is conducted in an ethical manner and in compliance with established standards.

Those individuals seeking to conduct such research may not solicit subject participation or begin data collection until they have obtained clearance by the PPCC IRB. Forms are available at https://ppcc.edu/p/committees/irb. If you have any questions, please contact Patricia Diawara, PPCC IRB Chair.

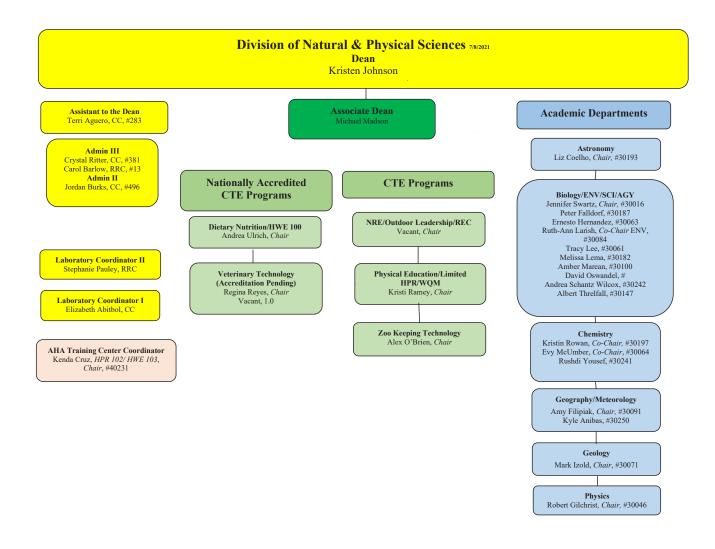














General Contact hsp@ppcc.edu

Campus • Room • Phone
Centennial • A220 • 502-3111

Concurrent Enrollment

Allows students to earn college credit while in high school, largely funded by their high school. Concurrent Enrollment opportunities may exist at students' high schools, online, and all PPCC campuses. Courses held at area high schools are taught by PPCC-qualified instructors and evaluated by appropriate department chairs.

Instructor's Need to Know

- Students have qualified for your course by meeting your course's entrance requirements through testing or completion of prerequisite courses.
- Treat all students the same as they are all college students.
- FERPA applies to all PPCC students, regardless of student's age.
- Students may bring attendance and grade verification forms. Giving this information to students is not a FERPA violation.

Career Start

A career-based, cohort model of concurrent enrollment. Career Start inspires high school students to start exploring career opportunities, start gaining knowledge and skills toward career goals, and start earning college credits and certificates. High school juniors and seniors have the opportunity to earn up to 21 college credits, applicable to AAS degrees and certificates, in a school year.

Instructor's Need to Know

 Monday – Friday - primarily in the mornings at Centennial Campus

Providing high school students with the opportunity to earn college credits.

ASCENT

Allows high schools to pay for students' freshman year of college. Students must successfully complete 12 college-level credits prior to high school graduation to be eligible.

Instructor's Need to Know

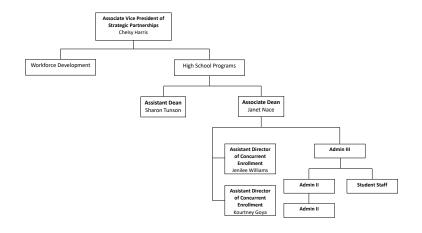
 Students may have completed high school but may share attendance and grade verification forms to receive tuition funding from their high school.

Pivot

Re-engages high school students who are credit-deficient. Students' first semester is a college-preparatory cohort, with remaining semesters focused on students' individual academic and career goals. Students earn high school and college credit.

Instructor's Need to Know

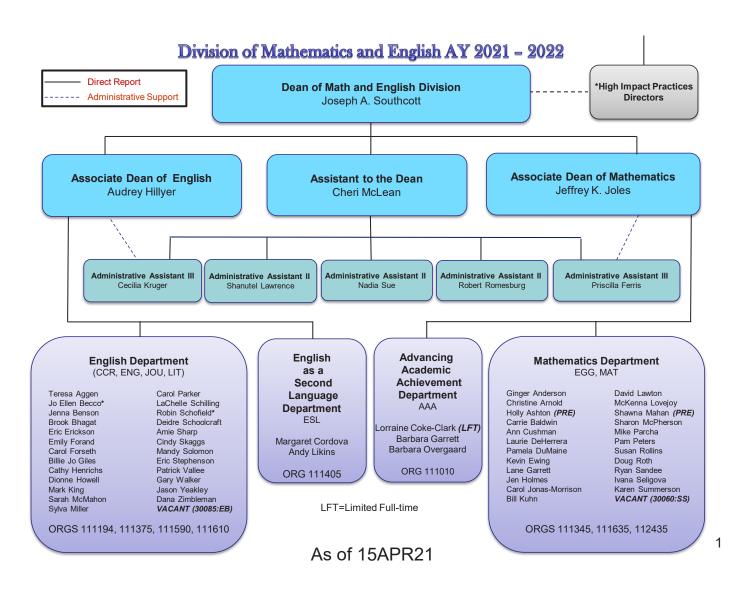
 PPCC student success coaches may connect with you to verify attendance and discuss academic opportunities to increase student engagement and academic success.



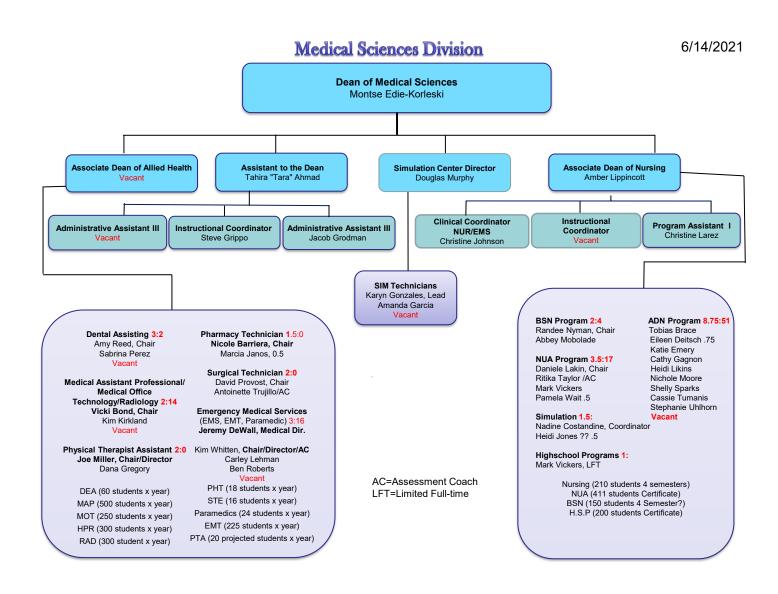
Career Start Programs (Supported by HSP: Supervised by Divisions/Departments)

ACT*	FST
ASE*	HCE
CON*	HST
CRJ*	MGD*
CUA*	RTV*
СҮВ	WEL*
DPM*	VET
ECE	ZOO*

^{*} Second Year Option Available







Instructor Evaluation Form

Evaluation of Part-Time Instructor

Pikes Peak Community College

The process of part-time evaluation is divided into two parts. The first part evaluates the instructor's ability to meet basic job requirements as outlined in the job description and educational policies of Pikes Peak Community College. The second part is to evaluate the instructor's teaching effectiveness. The student evaluations will be used to discover trends in the instructor's interaction with the students and may be noted in part one of this form.

PART ONE

This portion of the evaluation shall be completed on an <u>annual basis for all part-time instructors</u>. Part-time instructors are to be made aware of these results and given a chance to document a response. Please mark yes, no or not applicable in the blank next to each statement.

Instructor	Department
Evaluator	Title
IOB RESPONSIBILITIES	
objectives of the college and the Department Chair's a	rough a course syllabus, including: specific objectives means of at-
	emplete, and relevant (may include syllabus, D2L shell, and other
Instructor evaluates students on a continuing basis to a	allow them to be aware of their own progress.
Instructor maintains and submits records such as no sharm as required by policies and procedures.	nows lists, grades and attendance documentation in a timely manner
Instructor is easy to contact, and responds to contacts	by the department.
Instructor maintains required credentials, licenses, certified the subject matter area	tifications as appropriate, proficiency and up-to-date knowledge in
If applicable, instructor conducts field trips/clinical sess dents	sions in a manner that assures a safe learning environment for stu-
When possible, instructor recommends instructional m supportive reference materials	naterials, textbooks, appropriate instructional equipment and library



Please provide comments that support your evaluation (if any):
INSTRUCTOR'S RESPONSE TO EVALUATION (if any):
Trend Observed in Students' Evaluations of the Instructor:
Supervisor/Evaluator Signature Date
Instructor Signature Date
(This signature verifies that the instructor has reviewed this form, been provided with an opportunity to document a response.
PART TWO This portion of the evaluation shall be completed on an annual basis for the first three years of a new part-time instructor's assignment. It shall then be completed once every three thereafter or more frequently as determined by the part-time instructor's supervisor. Please
mark yes, no or not applicable in the blank next to each statement. CLASSROOM OBSERVATION
CLASSROOM (IBSERVALIUM
The purpose of the observation of teaching process is to foster excellence in teaching and to evaluate the part-time faculty member's teaching. The following components (class structure/classroom management/content delivery) are listed to provide a framework for conversation between faculty and supervisor in support of the evaluation of teaching process. Please refer to the glossary at the end of this form for examples in each evaluation category.
Course Title
Date(s) Time(s)



TEACHING METHOD(S) (discussion, collaborative learning, demonstration)

CLASS STRUCTURE AND ORGANIZATION		
Primary objective of instruction is clear		
Delivery is organized (relationship between points or activities is clear)		
Uses class time well (allots more time to important aims/points; avoids unnecessary digressions)		
Please provide comments that support your evaluation (if any):		
PROMOTES STUDENT ACHIEVEMENT		
Confirms that students understand and/or can perform an activity		
Facilitates and monitors group activities/discussion		
Uses techniques that engage learners of varying educational and experiential backgrounds.		
Uses questions effectively to stimulate critical thinking and analysis		
Use techniques to break complex concepts/problems into smaller units		
Varies techniques based on student needs		
Shows enthusiasm for the material		
Encourages, and is responsive to, student participation (when appropriate)		
Evidence of assessment of student learning		
Please provide comments that support your evaluation (if any):		

COMMAND OF SUBJECT MATTER



Demonstrates mastery and currency of the subject matter and/or skill being presented
Please provide comments that support your evaluation (if any):
PRESENTATION SKILLS
Communicates effectively
Students are engaged in the class
Flexible and adaptable when necessary
Effectively utilizes materials, including technology
Please provide comments that support your evaluation (if any):
PROFESSIONAL BEHAVIOR AND COURTEOUS INTERACTION WITH STUDENTS
Encourages atmosphere of mutual respect
Implements course/program/college policies and procedures
Adheres to professional standards of discipline
Please provide comments that support your evaluation (if any):



INSTRUCTOR'S RESPONSE TO EVALUATION (including evaluator review prior to classroom observation)		
Supervisor/Evaluator Signature	Date	
(This signature verifies that the supervisor/evaluator has completed all section post-observation meeting/discussion with the instructor.)	ions of the Classroom Observation form and completed the	
Instructor Signature	Date	
(This signature verifies that the instructor has reviewed this form, been prov	yided with an opportunity to document a response, and	

OBSERVATION OF TEACHING GLOSSARY

The purpose of this glossary is to provide examples of some of the components contained in the Evaluation of Teaching Form. It is intended for use by observers as a guide with selected (but, not inclusive) examples of teaching effectiveness, and by instructors as a guide with selected (but, not inclusive) components to consider when delivering content. It is not meant for use as a checklist. The observed class/teaching may include, but is not limited to the following components.

COURSE MATERIALS

Syllabus clearly communicates:

- course policies and expectations
- due dates/course calendar
- course, program, college, and CCCS student learning outcomes

completed the post-observation meeting/discussion with the supervisor/evaluator.)

• (syllabi for online courses are tailored to delivery method and divided into smaller documents)

Faculty Instructor Resource Guide

Instructor Evaluation Form continued

Lesson plan or course calendar/outline meets course objectives

D2L shell contains course syllabus and is easy to navigate:

- content is divided into logical modules, units, chapters etc.; news items give clear instruction; discussions and assignments follow logical sequences
- supports all instructor/student functions (example: discussion, drop box, grade book) relevant to the course and documents are posted in PDF or rich text file (RTF) whenever possible
- first day news item includes welcome, course description, contact information and clear instruction on where to begin for online courses
- contains links to the universal syllabus and other sites as appropriate
- (design follows current standards for Online and Hybrid courses) (see appendix to this document)

CLASS STRUCTURE AND ORGANIZATION

Organized delivery may include:

- beginning class with statement of outcomes
- summarizing where previous class left off
- connecting content to previous learning
- concluding session with discussion supporting objectives or reviewing upcoming assignments

PROMOTES STUDENT ACHIEVEMENT

Facilitates, and monitors, group activity/discussion:

- discussions/activities are clearly tied to course outcomes
- manages inappropriate, or off-topic student participation

COMMAND OF SUBJECT MATTER

Demonstrates mastery and currency of the subject matter and/or skill being presented:

- Compares outdated information/ideas to current trends in the discipline
- Conveys expectations which are both reasonable and challenging
- Provides clear explanations using appropriate vocabulary and examples
- Encourages independent, critical, or reflective thinking

PRESENTATION SKILLS

Communicating effectively may include:

- uses gestures and body movement effectively
- speaks distinctly, with volume, and appropriate speed
- uses lecture notes sparingly
- makes eye contact with students throughout the room

Faculty Instructor Resource Guide

Instructor Evaluation Form continued

- moves around the room
- monitors and participates in online discussion to reinforce, correct, or redirect as appropriate

PRESENTATION SKILLS (continued)

Effectively utilizes materials, including technology and use of the following items to engage/interest students:

- models, examples, teaching aids
- markers/ white board
- handouts/assignments
- exam/quizzes
- use of smart classroom technology
- PowerPoint
- videos

PROFESSIONAL BEHAVIOR AND COURTEOUS INTERACTION WITH STUDENTS

Encourages an atmosphere of mutual respect:

- promotes appropriate and courteous two-sided communication/interaction (may include use of inoffensive language or humor)
- begins and ends class on time
- deals with inappropriate online D2L postings as quickly as possible
- corrects, clarifies, and coaches
- shows enthusiasm for the material and makes students want to learn
- notices and praises student mastery and/or concept comprehension
- respects the confidentiality of student information

OBSERVATION OF TEACHING APPENDIX

Standards for Online and Hybrid Course Design at PPCC

DESIGN

Course Overview and Introductory Materials

- First-day News item that includes: a welcome to students, a brief course description, contact info for faculty (or instructor widget—see below) and clear instructions about what to do to begin the course.
- Introduction module under Content that includes syllabus tailored to delivery method and divided into smaller documents: course description and competencies, college-wide policies, class policies, schedule of due dates and other information students need but that isn't part of a specific unit of the course

Course Materials

- Content divided into logical modules, units, chapters, etc.
- List of outcomes (competencies) for each module
- Instructor –produced overview of each module (can also be a News item)
- Documents in PDF or rich text file (rtf) format whenever possible
- Publisher materials as appropriate
- Instructions about accessing publisher materials if they are not inside course shell
- Links to other sites as appropriate
- Make course materials accessible: add descriptive alt tag to images; avoid mixing colors with text; post transcripts for audio/video elements

Learner Engagement, including Discussions

- Discussions that are clearly tied to course outcomes
- At least one ongoing discussion available throughout the semester
- Discussions as a bridge between online and F2F in hybrid classes
- Open discussion topic in which students can talk about issues not tied to specific unit
- Clear explanation of requirements for graded discussions: number of postings, length, grammatical correctness, timing

Assessment and Measurement

- All assessments clearly tied to course outcomes
- Varied assignments that tap into a variety of learning styles
- Clear instructions about how exams will work that students can access before opening exam itself: timing, ability to skip questions and go back to them, etc.
- Clear explanation of requirements for assignments and how assignments will be evaluated
- Grade Book includes a column for each graded assignment, discussion, or assessment

TEACHING PRACTICES

Course Overview and Introductory Materials

- Double-check all dates for accuracy before term begins
- Add News items at regular intervals throughout semester
- Always keep following four NavBar links in such order: Course Home, Content, Discussions, Class List

Course Materials

- Update availability for Content modules and topics before term begins
- Make sure all links are working before semester begins

Faculty Evaluation Form

Observation of Teaching

Pikes Peak Community College

Instructor	Department
Evaluator	Title
The purpose of the observation of teaching teaching. Please refer to glossary for exam	g process is to foster excellence in teaching and to evaluate the faculty member's aples in each evaluation category.
EVALUATOR REVIEW PRIOR TO THE C	LASSROOM OBSERVATION
COURSE MATERIALS	
	lete, and relevant (may include syllabus, D2L shell, and other materials) e, and relevant (may include syllabus, D2L shell, and other materials)
Please provide comments that support yo	our evaluation:
AVAILABILITY TO STUDENTS OUTSIDE OF Office hours clearly identified on Out	
CLASSROOM OBSERVATION	
Course Title:	
Date(s):	Time(s):
COURSE FORMAT (lecture, lab, lectur other)	re/lab, clinical, online, hybrid,
TEACHING METHOD (e.g. – discussion	n, collaborative learning, demonstration)
	e/classroom management/content delivery) are listed to provide a framework for sor in support of the evaluation of teaching process.
CLASS STRUCTURE AND ORGANIZATION Primary objective of instruction is cle	ear
Delivery is organized (relationship be	
	e to important aims/points; avoids unnecessary digressions)
Please provide comments that support yo	our evaluation:
PROMOTES STUDENT ACHIEVEMENT Confirms that students understand a	
Facilitates and monitors group activi	
Uses techniques that engage learner	'S



	Uses questions effectively Use techniques to break complex concepts/problems into smaller units Varies techniques based on student needs Shows enthusiasm for the material Encourages, and is responsive to, student participation (when appropriate)
—— Pleas	Evidence of assessment of student learning e provide comments that support your evaluation:
	e provide comments that support your cranation.
сомі	MAND OF SUBJECT MATTER
	Demonstrates mastery and currency of the subject matter and/or skill being presented
Pleas	e provide comments that support your evaluation:
PRESI	ENTATION SKILLS
	Communicates effectively
	Students are engaged in the class
	Flexible and adaptable when necessary
	Effectively utilizes materials, including technology
Pleas	e provide comments that support your evaluation:
PROF	ESSIONAL BEHAIVIOR AND COURTEOUS INTERACTION WITH STUDENTS
	Encourages atmosphere of mutual respect
	Implements course/program/college policies and procedures
	Adheres to professional standards of discipline

Please provide comments that support your evaluation:



POST-OBSERVATION MEETING/DISCUSSION

(This signature verifies that the instructor has reviewed this form, been provided w	
Instructor's Signature	Date:
(This signature verifies that the supervisor/evaluator has completed all sections of the post-observation meeting/discussion with the instructor.)	the Evaluation of Teaching form and completed
Supervisor's / Evaluator's Signature:	Date:
Discuss course retention strategies implemented by the instructor. Please describe.	
Discuss/describe assessment of student learning (quality and timeliness of feedback	k to students). Please describe.
Has the instructor developed/modified curriculum and/or content delivery in respostudent evaluation, questions in class, COAT assessment results, tests)? Please described in the content delivery in response to the content delivery in the content	
DISCUSSION/DOCUMENTATION OF FOLLOWING:	
PLAN(S) FOR PROFESSIONAL DEVELOPMENT/FOLLOW-UP/ADDITIONAL CLASSROO	OM OBSERVATIONS (if any)
INSTRUCTOR'S RESPONSE TO EVALUATION OF TEACHING (including evaluator revi	iew prior to classroom observation)
SPECIFIC RECOMMENDATIONS TO IMPROVE INSTRUCTOR'S TEACHING (as noted	by classroom observation evaluator)
INSTRUCTOR'S MAJOR STRENGTHS (as noted by classroom observation evaluator)	

completed the post-observation meeting/discussion with the supervisor/evaluator.)

OBSERVATION OF TEACHING GLOSSARY

The purpose of this glossary is to provide a more detailed description of the items contained in the Observation of Teaching form. It meant to be used by observers as a guide of specific examples of evidence and by instructors as items to consider when delivering content. It is not meant not for use as a checklist. The observed class/teaching may include, but are not limited to the following components:

COURSE MATERIALS

Syllabus clearly communicates:

- course policies and expectations,
- due dates/course calendar,
- course, program, and college and CCCS student learning outcomes.
- Syllabi for online courses are tailored to delivery method and divided into smaller documents.

Lesson plan or course calendar/outline meets course objectives

D2L shell contains course syllabus and is easy to navigate:

- Content is divided into logical modules, units, chapters etc, news items give clear instruction, discussions and assignments follow logical sequences.
- The shell also supports all instructor/student functions (example: discussion, dropbox, grade book) relevant to the course and documents are posted in PDF or rich text file (RTF) whenever possible.
- First day news item includes welcome, course description, contact information and clear instruction on where to begin in online courses.
- Contains links to the universal syllabus and other sites as appropriate.
- Shell design follows current standards for Online and Hybrid courses- see appendix to this document.

CLASS STRUCTURE AND ORGANIZATION

Organized delivery may include:

- beginning class with statement of outcomes,
- summarizing where previous class left off,
- connecting content to previous learning,
- wrapping up session with objectives discussion or assignments for the next time.

PROMOTES STUDENT ACHIEVEMENT

Facilitates, and monitors, group activity/discussion

- discussions/activities are clearly tied to course outcomes
- Manages inappropriate or off topic student participation

COMMAND OF SUBJECT MATTER

Demonstrates mastery and currency of the subject matter and/or skill being presented

- Compares outdated information/ideas to current trends in the discipline
- Conveys expectations which are both reasonable and challenging
- Provides clear explanations using appropriate vocabulary and examples
- Encourages independent, critical, or reflective thinking

PRESENTATION SKILLS

Communicates effectively may include

- Uses gestures and body movement effectively,
- speaks distinctly, with volume, and appropriate speed,
- uses lecture notes sparingly,
- makes eye contact with students throughout the room,
- moves around the room
- Monitors and participates in online discussion to reinforce correct or redirect as appropriate



Effectively utilizes materials, including technology- use of the follow items engage/interest students:

- Models, examples, teaching aids
- Markers/ White board
- Handouts/assignments
- Exam/quizzes
- Use of smart classroom technology
- PowerPoint
- Videos

PROFESSIONAL BEHAVIOR AND COURTEOUS INTERACTION WITH STUDENTS

Encourages atmosphere of mutual respect

- Promotes appropriate and courteous two-sided communication/interaction and may include use of inoffensive language or humor.
- · Begins and ends class on time
- Deals with inappropriate online D2L postings as quickly as possible
- Corrects, clarifies and coaches
- Shows enthusiasm for the material and makes students want to learn
- Notices and praises student mastery and/or concept comprehension
- Respects the confidentiality of student relationships.



Student Resources

ACCESSibility Services

Contact

Maria Mesa, ACCESSibility Services Director 719-502-3333

Campus • Room • Phone

Centennial • A130 • 502-3333 Hours: M/Th 8am-5pm F 9am-5pm

Rampart Range • S201 • 502-3333 Hours: M-TH 8am - 5pm Fridays 10:30am - 5pm

Downtown Studio • S126 • 502-3333 Hours: M&Th 8am–Noon

Top 10 Tips to reach all learners using Universal Design in the Classroom!

- 1. Provide crisp, high contrast printed handouts.
- 2. Encourage optimum classroom physical environment (lighting, noise, pathways, etc.).
- 3. Face the class when speaking.
- 4. Invite students to discuss any access issues with a statement on your syllabus and in the first class.
- 5. Verbally describe images on all slides & overheads.
- 6. Consider allowing students to use different technologies for support.
- 7. Repeat student questions and comments out loud.
- 8. Provide electronic handouts ahead of time.
- 9. Provide equivalent text for all graphical items in instructional materials.
- 10. Resources for developing accessible classroom materials for all learners.

Colorado State University accessproject.colostate.edu/udl/

University of Washington https://www.washington.edu/doit/

University of Wisconsin-Milwaukee - access-ed.r2d2.uwm.edu/



*Please include the following in your syllabus and inform the entire class:



ADA Syllabus Insert Americans With Disabilities Act (ADA)

Any student eligible for academic accommodations due to a disability or would like to consult with a disability specialist should contact ACCESSibility Services office at 502.3333. Please visit our webpage for additional information: ppcc.edu/accessibility-services or email us at: ppcc.access@ppcc.edu

Faculty, if you have ANY questions, please contact ACCESSibility!

*Adopted from the ACCESS-ed Project

Notes:



Brook Kolton, Assistant Director of Advising & Testing • 502-2141

Campus • Room • Phone

Centennial • A121 • 502-3232 Rampart Range • S101 • 502-3232 Downtown Studio • S102 • 502-3232

DT Hours: M-R 8am - 5pm F 9am - 5pm

Mission of Advising & Testing Department

"To empower students through academic advising and assessment education by aiding them in identifying, exploring and accomplishing their academic and career goals."

Advising

Explore and accomplish your goals through advising. Whether you plan to transfer or go directly into the workforce you will need to complete your degree/certificate. We help you be informed so you can achieve your goals.

Meet with a Program Advisor Advising is appointment based and

appointments are available for inperson, phone, and virtual formats.

Advisors are available at each of our three locations: Centennial, Rampart Range, and Downtown Campus.

Program Advisors help students with:

- Information about academic programs including all degrees and certificates
- Changing majors (also known as Course of Study Change
- Assigning Faculty Advisors
- Interpreting your placement test, ACT, or SAT test scores
- Transfer advising for students seeking to transfer to another institution
- Academic planning for degrees and certificates and general transfer
- Information about Transfer Fairs and Information Sessions for specific academic programs
- Academic Suspension and Probation issues
- Locating institutional resources
- Applying for graduation
- Unofficial degree audits
- How to register for classes

Faculty Advisors can help students with:

- Verify prerequisites for registration
- Provide in-depth guidance on specific degree programs/ certificates
- Assist with Academic Degree Plans
- Approve substitutions for degree requirements
- Identify un-fulfilled degree/ program requirements
- Assist with the process of transferring to another college/ university
- Assist students with applying for graduation

Notes:			



Counseling Center

Contact

Yolanda Harris, Director 502-4689

Campus • Room • Phone

Centennial • A141 • 502-4782 **Hours:** M-F* 8am-5pm

Rampart Range · N107c · 502-4782 **Hours:** rotating schedule

on-call for emergencies

Downtown Studio • S126a • 502-4782 **Hours:** rotating schedule

on-call for emergencies

A THREAT
TO SELF OR
OTHERS – TAKE
ALL SUICIDAL
COMMENTS
SERIOUSLY!

Grief Resources

Grief counseling for students may be arranged through CC at 719-502-4782 Services to inform your students about:

Direct student counseling services: brief interventions to help students navigate through personal and/or educational circumstances that may interfere with their

academic success

Crisis Counseling: tragedy, trauma, assault, and even students showing signs of mental illness or thoughts of suicide

Resources: for students in need of employment, housing, financial assistance, or therapists who referrals, and many other services.

Services for faculty:

Consultation: Inquiries about a student that is in a difficult situation; displays odd behaviors/comments/ writings; or "something just doesn't seem right;" as well as some possible do's and don'ts of how best to communicate with a stressed student

Trainings: Mental health first aid; suicide prevention; how to successfully work with students with traumatic brain injury and/or post-traumatic stress symptoms; and many other mental health related topics

Classroom presentations:

Psycho-educational workshops/ presentations that deal with problems such as stress management, building social skills, identifying depression, test anxiety, etc... **Campus Police** • 502-2900 if a student expresses an IMMEDIATE desire to harm himself/herself or others or if anyone is openly aggressive and you fear harm will come to you, others, or the student

Counseling Center • 502-4782 if the student expresses a "non-immediate" desire to harm himself/ herself or others

Resources:

CC can provide resources for transportation, employment, housing, childcare, food banks, assistance with utilities, emergency assistance, therapists for long-term therapy, and many other resources both on- and off- campus

Student Ombudsman at 502-2012, room A-324, ombudsman@ppcc. edu is a neutral person available to assist students seeking resolution to problems or concerns relating to their educational experience at PPCC, help students navigate college organizational structure and bureaucracy, and assist with understanding procedures

Suicide Prevention Partnership • 596-5433 (LIFE)

United Way – community referral service at 955-0742 or ppunitedway.org

PPCC 2-1-1 United Way 502-4525

Safe2Tell – anonymously report anything at 877-542-7233 (SAFE) or safe2tell.org

ULifeline – anonymous assessments & information about mental health at ulifeline.org/ppcc/



Counseling Center

Contact

Counseling Center Hot Line (719) 502-4782

Campus • Room • Phone

Centennial Campus- A141 DTSC- S126a

Rampart Campus- N107c

The Counseling Center's mission is to support student success by providing information and services related to emotional wellness. As we move forward into the spring semester, the Counseling Center would like to remind you of our continued services offered to PPCC students.

- I. Services we provide
 - a. Appointments with professional mental health counselors up to 6 sessions per issue
 - b. Walk-In Appointments if available
 - c. Crisis intervention (tragedy, trauma, assault, and students showing signs of mental illness or thoughts of suicide)
 - d. Referral to community resources to help students with housing, food, transportation, clothing and other needs for students to succeed in college.
 - e. New- United Way 2-1-1 Navigator's-connect students with community and campus resources. Services are free and confidential, walk-in or by appointment, Centennial Campus, A303 (502-4525)
- II. Consultation
 - a. Faculty and Staff inquiring about a student that is in a difficult situation; displays odd behaviors/ comments / writings; or "something just doesn't seem right;"
 - b. Possible do's and don'ts of how best to communicate with a student dealing with a mental issue.
- III. Internships available
 - a. Master-level interns supervised by Director of Counseling Center
 - b. Interns are able to see students longer than six sessions
 - c. Provide same services as staff counselors

V. Types of therapy

- a. Cognitive Behavioral Therapy (CBT) has been found to be effective for a wide range of disorders. Cognitive behavioral therapy can be thought of as a combination of psychotherapy and behavioral therapy. CBT works by changing people's attitudes and their behavior by focusing on the thoughts, images, beliefs and attitudes that are held and how these processes relate to the way a person behaves, as a way of dealing with emotional problems.
- b. EMDR (Eye Movement Desensitization and Reprocessing) is a psychotherapy that enables people to heal from the symptoms and emotional distress that are the result of disturbing life experiences. EMDR therapy shows that the mind can in fact heal from psychological trauma as the body recovers from physical trauma.
- c. Solution-Focused Therapy places focus on a person's present and future circumstances and goals rather than experiences. In this goal-oriented therapy, the symptoms or issues bringing a person to therapy are typically not targeted. Instead, a qualified therapist encourages those in treatment to develop a vision of the future and offers support as they determine the skills, resources, and abilities needed to achieve that vision successfully.
- d. Reality Therapy approach to counseling and problem-solving focuses on the here-and-now of the client and how to create a better future, instead of concentrating at length on the past. It emphasizes making decisions, and taking action and control of one's own life. Typically, clients seek to discover what they really want and whether what they are currently doing is actually bringing them nearer to, or further away from, that goal.

VI. Classroom Presentations

- a. Psycho-educational workshops/ presentations (30-90 minute presentations available)
- b. Stress management (identify stressors and ways to cope with stress)
- c. Healthy vs. Unhealthy Relationships (relationship dynamics and problem-solving)
- d. Identifying depression (signs/ symptoms, causes, treatment, how to cope)
- e. Learning Styles (identify style, studying tips)
- f. Mental Health First Aid (learn the signs of mental health problems, learn the ALGEE model; 8 hour course can be divided to fit class times)
- g. New Presentation-Compassion Fatigue (signs/symptoms, causes, treatment, how to cope)
- h. Topics can be presented during class times.

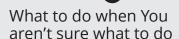
"It isn't where you came from. It's where you're going that counts." ~Ella Fitzgerald



Sylvia Garcia, Director 502-2360

Campus • Room • Phone

Centennial · A212 · 502-2360 **Hours:** M-Th 8am-5pm F 9am-5pm



It's not uncommon to be unsure about where to report a concern. Should you use the Maxiant "Report An Incident" button the PPCC.edu homepage? Or the Early Alert System in D2L? We have several different places to report concerns and sometimes there are really gray issues that seem to cross the lines between student retention concerns and behavioral or conduct issues.

At PPCC, we are very fortunate to have a network student support services that have developed awesome interdepartmental lines of communication. What that means for you is that you can be confident that your report will get routed to the right folks efficiently and confidentially, whether you report it to the right agency or not.

The only thing you need to remember as a faculty member is:





Retention Services – Early Alert Request System

What is the Early Alert Request System?

The Early Alert Request System is a tool for faculty members to inform Retention Services of possible "at-risk" students in their classes, who may need additional academic and/or community resources to overcome any issue standing in the way of success.

Why was the Early Alert System developed?

The Early Alert Request System is a homegrown system developed in collaboration with Pikes Peak Community College faculty to assist with "at-risk" student success and retention efforts in and outside of the classroom.

Who should use the Early Alert Request System?

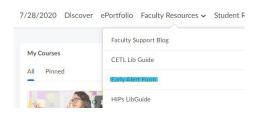
Any faculty member, who notices a student in their class is not attending, struggling or needing additional resources can submit an Early Alert Request.

When should a faculty member submit an Early Alert Request?

Do submit to Early Alert: poor attendance, bad grades, housing issues, transportation, etc. (Early Alert)

Do submit to Maxiant: cheating, plagiarizing, behavioral issues, etc. (Maxiant is accessed via the "Report an Incident or Concern" button on ppcc.edu and used to report Behavioral, Conduct & Student Concerns)

Where is the Early Alert Request located?



D2L – Faculty Resources Tab myPPCC – Faculty Quick Links

Learning Commons

Contact

Jacquelyn Gaiters-Jordan, Associate Vice President for Academic Resources/Instructor 502-2366

Campus • Room

Centennial • A200 Rampart Range • N201 Downtown Studio • N204

Hours:

Library Services \cdot 502-2400

M - Th 7:30am-8pm **F** 7:30am-5pm **Sa** 9am-2pm

Su Closed

Tutoring Services · 502-3444

F 9am-5pm **Sa** 9am-2pm **Su** 10am-3pm (DTC *only*)

M - Th 9am-7pm

ppcc.edu/learning-commons

What is the Learning Commons?

The Learning Commons is a cooperative learning space that encourages learning through academic exploration and social interactions. Library services, tutoring assistance, and information technology services are integrated in a central campus location to provide a continuum of academic support and resources for existing and prospective PPCC students.

Mission

The mission of our Learning Commons is to promote student persistence by reinforcing the importance of supplement support, collaborative inquiry, and independent learning. Students, faculty, and staff are encouraged to take advantage of the *free* academic resources offered in Learning Commons.

Services for Students

- Movable furniture to accommodate group or individual study spaces/private study rooms
- Library services (reference and resource assistance)
- Tutoring services (math, writing, science, and other academic courses)
- Pre-placement test assistance and supplemental instruction (EdReady Math and English)
- Technology assistance (D2L, personal and borrowed devices)
- Academic success workshops

Services for Faculty/Staff

- Faculty and staff research assistance
- Course reserves (books, articles, artifacts, etc.)
- Interlibrary and inter-campus book loan
- Instructional Services (schedule class/group presentations)
- Technology assistance

PPCC has merged
Library Services and
Faculty and Peer-led
Tutoring in one central
location at each of the
campuses to allow for
increased efficiency
and effectiveness
in partnering with
students to confront
and overcome academic
barriers.

Notes:				



Sara Goroski, Interim Director 502-3038

Campus • Room • Phone

Centennial • A200 • 502-2400 **Hours:** M-R 7:30am-7pm

F 7:30am-5pm Sat 9am - 4pm Sun 9am - 4pm

Rampart Range · N201 · 502-2440 Hours: M - F 8am - 5pm

Hours may change during summer & semester breaks

Featured Resources:

Research Guides

How-to's & Subject Guides for students and faculty created by Librarians on topics such as CETL, HIPs, Assessment, and program subjects.

Library Databases

Find articles, eBooks, images, reports, and more by searching subscription databases, including JSTOR and EBSCO databases like Academic Search Complete.

Noodle Tools

A tool for formatting and saving citations in MLA, APA, or Chicago style. Make a free account and create bibliographies and research note cards.



a Librarian: 719-582-5598

Chat/IM

with a Librarian!

ppcc.edu/library

The College's Home For Information Literacy

- Instruction
- Research
- Innovation

For Faculty

Pikes Peak Community College instruction librarians are subject matter experts in information literacy and are eager to partner with you to address the needs of students. Instruction librarians teach skills in information Literacy, Inquiry and Analysis, Critical and Creative Thinking.

Instruction librarians will visit your classroom, in person or online, upon request and teach students how to use the library resources, including how to find scholarly articles in databases and eBooks. In addition, research, critical thinking, information gathering, and information assessment skills are covered. Classes can be structured to meet the specific needs of your class or we can give a general overview. Librarians are also available to meet with your students several times during the semester, building the skills they need to research and evaluate information.

Librarians are also available to aid you in your own research.

Benefits of Library (Information Literacy) Instruction

Full-time students from 450 two-and four-year colleges participated in the 2009 Survey of American College Students.

60% responded "yes" when asked if community colleges should require and information literacy course.

PPCC Student

"I would never have known how many databases are available to how to narrow down my results using search terms and limiters.... Schools need to teach their students more {information literacy}."

PPCC Student

"I feel that [information literacy] should be required for students at Pikes Peak Community College so that when the students move to the universities they are armed ... for success."

Reference Librarians: Gabriela Martinez

502-2437

Matthew Valdez

502-2409

More services:

- Interlibrary loan—if we don't have it, we'll request articles and books from other libraries, usually free of charge.
- Research for your professional and curricular needs
- Reserve textbooks

Military & Veterans Programs Offices

Contact

Paul DeCecco, Director Paul.DeCecco@ppcc.edu 502-4138

Student Success Initiatives
Centennial • C222 • 502-4100

VA Educ Benefits/Veteran mvp@ppcc.edu • 502-4100

Army Tuition Asst/Active Army mvp@ppcc.edu • 502-4200

AF Tuition Asst/Active Air Force mvp@ppcc.edu • 502-4300

MVP is our student, staff, and faculty go-to source for assistance with:

- Courses offered on military locations (on-post/on-base). A majority of these courses are compressed, eight weeks or shorter, general education classes designed to fit the schedule of active duty military students.
- College application, enrollment, and student portal training, as well as general college information.
- Academic advising on benefit use to ensure benefit eligibility.
- Evaluation of Active Duty Military Training for College Credit (Prior Learning Assessment).
- Tutoring and academic support through Veterans Upward Bound (VUB).
- Engagement in military and veteran related programming and events, including Veterans Day observations.
- Membership in the Student Veterans Organization (SVO). If interested in participating, contact: svo@ppcc.edu.
- Assistance with military withdrawal from classes due to duty conflict.
- Discounted spouse tuition for classes taken on military sites (active-duty spouse must also be concurrently enrolled in on-site classes).
- Scholarship and grant opportunities through our Institutional Member organizations, as well as the MVP Bookstore Scholarship for textbooks.
- Peer Mentoring Program to help students achieve their goals via academic and social support.
- Lending Library offering semesterlong textbook checkouts (stocked by donations).

Our Mission

The Military and Veterans Programs empower military personnel, veterans and their families to achieve their academic, career and personal goals. We do this by providing quality support services and building collaborative relationships with the local community

Tips for Faculty

For confidential student concerns, please don't hesitate to contact us for assistance with active duty, veteran, or family member students. We have a lot of community resources that can help them succeed.

Refer to the PPCC MVP website to learn more information about programs and benefits: www.ppcc.edu/mvp

Teaching on the Military Sites

Refer to the *Teaching at Fort Carson/PAFB* memos sent prior to each term for specific information about expectations, technology, etc.

You will receive a PPCC-sponsored Gate Pass Authorization letter if teaching at the Peterson and/or Fort Carson locations. Check your college email for specific information about military site passes.

Classes run at eight (8) students, most of whom will register around three weeks prior to the start of the class.

You will not need keys to the classroom. Both facilities have a nighttime/weekend building monitor who unlocks and locks the classroom and the office and assists with basic technology issues.

Classroom technology <u>belongs</u> to the military; you will **not** have access to PPCC network drives. Army classrooms do not allow USB drives. Using D2L Sandbox or class shell is recommended.

Military Term Designations

See the MVP Instructional Calendar for start, end, and holiday dates which can be found at: https://www.ppcc.edu/faculty-staff/publications/calendars
Typically, military terms begin with "MI" and have a number to indicate which part of term it is (e.g., MI 1).

Locations and Services

Centennial Campus

Room C222 • Mon - Thurs 8am to 5pm, Fri 9am to 5pm • 502-4100 mvp@ppcc.edu

- Supports all services except Federal Financial Aid
- Your go-to location for veterans education benefits, active duty support, and mil/vet academic advising
- Provide orientations, mentor program, lending library, SVO, military and veterans lounge in C building
- VUB college preparatory program for qualifying veterans. 502-4020; vub@ppcc.edu
- Community resource referrals

Rampart Range Campus

Room S102f • Thurs 8am to 5pm; Fri 11am to 5pm • 719-502-4500 mvp@ppcc.edu

 Support for students using Vet Education benefits, military tuition assistance, and MyCAA

Fort Carson Education Center/PPCC Bldg. 1012, Room 244 • Mon-Thurs 8am to 5pm; Fri 9am to 5pm • 719-502-4200 mvp@ppcc.edu

- Instructional support for on-site classes
- Enrollment and advising resources, including testing, residency, tuition assistance support, and MyCAA
- Credit for military training and MOS occupation(s)
- Community resource referrals

Peterson AFB Education Center/PPCC Bldg. 1141, Room 112 • Mon-Wed 8am to 5pm; Thurs - Fri closed • 719-502-4300 mvp@ppcc.edu

- Instructional support for on-site classes
- Enrollment and advising resources, including testing, residency, Tuition assistance support, and MyCAA
- Community resource referrals

MVP Website: www.ppcc.edu/mvp





Ricardo Perez, Director 502-2138

Debbie Willis, Office Manager 502-2089

Campus • Room • Phone

Centennial • A208 • 502-2091 Rampart Range • S207 • 502-2577 Downtown Studio • N106 • 502-2538

Student ID Cards

Every PPCC student needs a photo Student Identification Card. A properly validated Student ID enables you to use the Library, the computer lab, or other services.

Obtain a Student ID your first semester at PPCC in the Student Life Center at Centennial Campus, Downtown Studio Campus, or Rampart Range Campus. This ID is good for your entire student career at Pikes Peak Community College. If your ID is lost, stolen or mutilated you may obtain a replacement ID for \$10. Proof of identification is required for all new and replacement IDs (e.g., driver's license, photo ID, military ID, etc.).

Other Photo IDs

The Student Life Office will also produce special IDs for nursing practicum students, Fitness Center members, etc. upon special arrangement. Cost is \$5 per ID, per semester.

The Campus Information Center

Student Life on Centennial campus, Room A-208 is your source of information regarding student organizations and activities, other events on campus, and the College in general. Call 502-2522 for more information.

Services available in the Student Life Information Center include student IDs, special event info, general college information, copies, and friendly staff ready to answer your questions.

The Food Pantry

Just bring your student ID! Students are allowed to take six (6) food items and one (1) toiletry item per visit; baby food and diapers are also available (in limited quantities). The Pantry is located at Centennial, Downtown Campuses in the Student Life Office and at Rampart Range campus. We are always accepting donations!

CC: Wednesdays and Thursdays always available

DTSC: Mondays and Tuesdays always available

RRC: Open as needed

Co-curricular Programming

Student Life offers co-curricular programming in health and wellness, sustainability, and student activities. Contact the Student Life office to learn more or to get involved!

The Grove

The Grove, on Centennial campus, Room A-207, is our Commons area at our main campus. It features free Wi-Fi, comfortable furniture, a big screen plasma TV, cool art, and more. Check out the recliners for a quick nap between classes. Pull up to the window counter with your laptop and log on. Gather around a large table for a quick bite or study group. In the Grove you can meet students, find friends, and hang out. It's so great, we actually have to remind you to go to class!

So what's up with that name? It's true, an aspen grove is a lovely place to gather. But it's more than that. An aspen grove is the largest living interconnected organism in the world. Its defining characteristics are longevity, a hardy nature and interconnectedness. The Grove in Student Life is so named, first, because of its location in the Aspen Building, but more-so because it reflects the Student Life mission of building community by focusing on the interconnectedness of the campus community.

The Playground

The Playground, outdoors off the Grove. This is an outdoor gathering spot on campus. It features picnic tables, goofy orange chairs that you can move around to form cluster seating, Wi-Fi, and a solar operated table that has outlets for you to charge your electronics while you relax in the shade.



Student Support Services • TRiO

Contact

Laura Mullane, Director 502-3278

Kathie Keel, Learning Specialist 502-3905

Carrie Riffee, Grant Specialist 502-4904

Ash Owen, Transition Specialist 502-3910

Campus • Room • Phone

Centennial • A130 • 502-3222 Rampart Range • S101 • 502-3222 Downtown Studio • S126 • 502-3222

Hours: M 8am–5pm

T - F 8am-6pm Other times by appointment.



Mission:

To empower first generation, lowincome college students, veterans and individuals with disabilities to persist, graduate and transfer by providing comprehensive academic and personalized services.

Core Values:

Compassion:

Compassion drives us to be authentic and to respond without judgment.

Empowerment:

We encourage students to make their own choices and empower them with the tools to develop their own potential.

Passion:

We are passionate about excellence in daily job performance and helping others achieve their goals.

Teamwork:

Our team is enhanced by the strengths of our individual members and embraces diversity.

What is TRiO?

TRIO programs are federally funded programs through the U.S. Department of Education. These programs are intended as outreach and service programs to provide services to students who are low-income, first generation, veterans, and/or students with disabilities.

The Trio SSS Offices provide:

- One-on-One Math Tutoring
- Online Refresher Math Instruction
- Academic Coaching and Career Planning
- Four-year college university campus tours and transfer advising
- Additional help with writing assignments
- Scholarship and financial aid searches
- Financial Literacy Instruction
- Pre-semester conferences
- Test anxiety and study strategies
- Summer Math Attack (math success course)
- Friday all day math study group

How do students get into the program?

Students may pick up an application from SSS, on Centennial campus, room A130 or online at ppcc.edu/sss. For questions call 502-3222.

Requirements

- Be enrolled in a transferable Associates degree program at PPCC (full-time students have priority)
- Demonstrate a need for academic support to successfully complete a PPCC degree and transfer to a fouryear college

- Be a low income individual and/ or be a first generation college student and/or a student with a documented disability
- Be motivated

Can I refer students to the program?

Yes, please do!

We are always looking to help students.

More than half of PPCC students are eligible. Just mention our program to your classes as part of the service offerings at PPCC or when students are looking for assistance. If you are not sure if they should consider SSS or DSSS, you can send them to SSS and we can help the student make that determination.

When and how often will SSS contact me?

If an SSS participant is in one of your classes, we may be contacting you at least twice a semester to request student progress information. The early alert and mid-semester alert progress report request will show up in your faculty assigned box in your respective division at the beginning and middle of the semester.

This is the only paperwork you should need to complete for us.

Please be advised that other programs also ask for this information, so be sure to look at who submitted the request before returning completed progress reports so that they will get to the right place.



Testing Services

Contact:

Brook Koltun Assistant Director of Advising & Testing brook.koltun@ppcc.edu 502-3454

Luisa Rincon, Assistant Coordinator of Testing Luisa.rincon@ppcc.edu 502-3319

Campus, Room, Phone:

Centennial, A121, 502-3370 M-Th 8am-5pm F 9am-5pm Sat Closed Sun Closed

Rampart Range, S101, 502-3380 M-Th 8am-5pm F 9am-5pm Sat Closed Sun Closed

Downtown Studio, S102, 502-3390

Due to remodeling plans at the Downtown Studio, the Testing Center will be closed for testing until further notice.



Website:

For information please visit the Testing Center online at: ppcc.edu/testing

Students must have a valid photo ID with them to test.

The Testing Center is committed to providing exceptional, accessible, and comprehensive testing services for Pikes Peak Community College and the community. All tests are administered under standardized conditions that are efficient, fair, and secure. We maintain and adhere to all standards set forth in the National College Testing Association's Professional Standards and Guidelines.

The Testing Center provides the following services for students, staff, faculty, and community members:

- Course placement using Multiple Measures. Testing staff can review past academic history to determine if students meet college level placement requirements. This includes ACT scores, SAT scores, PSAT scores, GED scores, recent high school transcripts, coursework completed at other colleges and universities, and other measures.
- Accuplacer placement testing. Placement testing is available for students wanting to place into college-level courses if other placement measures do not indicate college readiness.
- Standardized and professional certification testing. Various national standardized tests are offered including: CLEP, DSST, TEAS (nursing admissions), GED, and dozens of industry certification tests (i.e. registered medical assistant). All scores must be reported to the Records office for college credit to be awarded.
- Test proctoring for make-up tests and for online courses for PPCC courses. These are given at no-charge for PPCC students enrolled in PPCC courses. Make-up testing is on an individual basis & is arranged by instructor with the Testing Center. Due to space, entire classes cannot be accommodated.

Important Reminders for Testing:

- Accommodated testing is provided by ACCESSibility Services and may be limited to certain campuses and certain times. Contact ACCESSibility Services first for all accommodated testing.
- All personal belongings, including cell phones, food, and water, are to be stored during testing.
- Students are not allowed to bring electronics into the Testing room; eBooks and other resources on computers or tablets are not permitted.
- Students should allow additional time, in addition to their exam time limit, for the check-in process.
- All exams are stopped 15 minutes prior to the test center closing time for staff to secure exams.



Frequently Asked Questions about Make-Up Testing

How do I drop off a test for a student to make up?

Complete a Testing Center Academic Make-Up Testing Instructions form, below. Exams should be hand carried to the Testing Center. There are drop boxes located just outside the door for after hour test drop off. You may pick up the completed test in person, or we will intercampus mail it to you.

What if my student is caught cheating on my exam?

All cases of Academic Dishonesty will be reported to the instructor. The Testing Center has established a process to document any instances of testing irregularities. The Assistant Coordinator, or Coordinator will contact you and provide the documentation. The instructor is responsible for deciding on and imposing consequences.

Can a student test if they come in at the last minute?

Our hours are set and we cannot allow extra time for a student to finish a test. A PPCC Test Time Acknowledgement form will be issued stating the amount of time a student had to complete the test if it is less than what you granted them. This will be attached to the test.

Can a student take a break in the middle of their test?

Students are not allowed breaks during testing. If you would like to allow your student to have a break, you must submit your test in multiple sections with a testing instruction sheet filled out for each section.

PPCC Testing Center Academic Mai	ke-Up Testing Instructions Record #
	Deadline Time:
Student's Name: Last First	Student ID Number: Required
Course Prefix & Course#	Test/Quiz/Chapter:
Instructor's Name:	Instructor's Phone:
Materials Allowed	
Calculator:BasicScientificGraphing None	Time Limit: Hrs Mins
Open Book: Ves No	
Scantron: Yes No	Test Return: Pick Up Mail to:
Notes: Yes No	
Additional Instructions (please keep it simple)	
Testing Cel	
Received By	Databased By
Test Date/Time/Initials	Mailed/Filed By
Instructor Pick-up	DateDONE



Pedagogy



cetl.ppcc@ppcc.edu 502-2407

Campus • Room • Phone

Centennial • A229 • 502-2407

Supporting your Professional Development Journey

Center for Excellence in Teaching & Learning

The Center for Excellence in Teaching and Learning (CETL)

provides leadership, support, and advocacy for effective pedagogy, androgyny awareness and initiatives designed to promote learning and student success through completion.

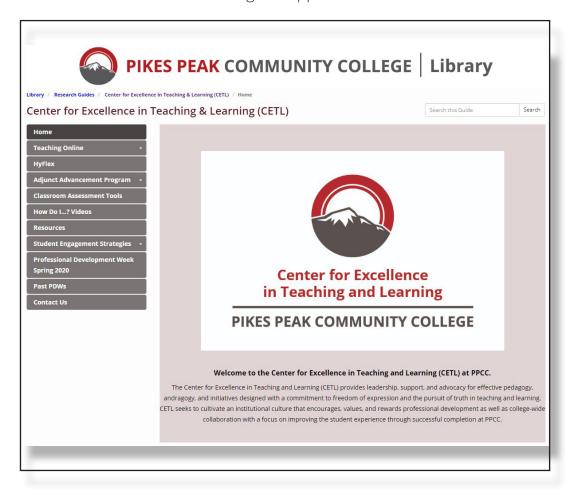
CETL seeks to cultivate an institutional culture that encourages, values, and rewards professional development as well as collegewide collaboration which focus on improving the student experience at Pikes Peak Community College.

In the CETL LibGuide you'll find information about:

- CETL-sponsored Professional Development opportunities
- Professional Development Week (PDW)
- Promoting Advancement and Growth for Educators Program
- New Faculty and Instructor Orientation Program
- How-to guides for important faculty procedures (How do I...?)
- Teaching strategies and assessment techniques
- Other helpful resources and information, including archived PDW schedules
- Teaching Remote, Online, and Hyflex

Faculty resources, Professional Development and more all at the CETL LibGuide:

libguides.ppcc.edu/cetl



Classroom Community Builders Ideas

1. Start the class with a "quote of the day."

You pick the theme to what fits you or the class. You can also give clues and have them guess who said it. An alternative might be a pun of the day.

2. Where are you from?

Have signs up around the room and have students move to the sign that represents the area they live in. This can be adapted to a lot of different concepts, such as study techniques, learning styles, or solutions to a question on the board.

3. Challenge problems, case studies, or real life uses of something –

this can be adapted to start with a video clip or picture prompt. It can be something that you come back to at the end of class or just touch on at the start of class.

4. Instead of an exit question, use an entrance question

Ask students for input on the topic of the day, what they might know about it. Or about something that relates to it. Ask for one thing they remember from the last lecture. (You might want to remind them of the topic.)

Commonalities –

Break the students up into groups and have a competition to find out which group has the most things in common. Give some guidelines and maybe give extra points for creativity. Use this technique throughout the semester with concept commonalities.

Use a true or false question to get discussion going.

Example: True or false: The postal carrier delivering mail is an example of a function. Please support your answer.

7. Give students the opportunity...

to write tips on something, like reading the text, homework, real life applications for a content topic, study hints, student support services etc. Give them the chance to put these up on the board before class begins.

8. Ask the students to tell...

what is worth celebrating for the upcoming week in one sentence.

9. Take in a really obscure item...

that can somehow relate to the topic for the day. Set it up front and have students try to make the connection to your content.


10. Word of the day

11. Do a "tweet" of the day

Motoc.

Icebreakers

- I chose my academic major because...
- I enrolled in this class because...
- If I could travel anywhere, I would go to...
- I like or hate technology because...
- If I could do anything I wanted, I would...
- My dream job is...
- In ten years, I plan to be...
- The craziest thing I ever did was...





Got HIPs?

Service Learning - Combines meaningful community service with course content and reflection to enrich learning, teach social and civic responsibility, and strengthen communities.

Diversity/Global Learning - Courses and assignments that help students explore cultures, life experiences, and worldviews different from their own.

Collaborative Projects & Assignments - Combines two key goals: learning to work and solve problems in the company of others, and sharpening one's own understanding by listening seriously to the insights of others.

Undergraduate Research - Students learn the research process and develop real-world skills, and are provided an opportunity to share their research and findings.

Writing Intensive Courses - Students approach writing as a process, with reflection and rewrites, revising their work based on peer and faculty feedback.

Learning Communities - Students learn in a connected class, with two instructors through an interdisciplinary approach while earning two courses of credit.

First-Year Experiences - Programs that bring together small groups of first-year students to focus on developing intellectual and practical competencies.

Common Intellectual Experiences - Cohorts of students (class, club, major) learn at co-curricular events through experiences which relate to their coursework.

Internships - Provides students direct experience in their discipline.

Capstone Courses & Projects - The culminating course in a major, often involving a final project or portfolio.

REACH OUT TO US:

719.502.3110 HIPS@PPCC.EDU

VISIT US:

PPCC.EDU/HIPS LIBGUIDES.PPCC.EDU/HIPS

WHAT ARE HIGH IMPACT PRACTICES?

High Impact
Practices (HIPs),
are researchbased strategies
for effective
teaching that
improve student
learning and
persistence.

WHY HIPS?

- Higher student Persistence
- Deeper learning
- Higher interaction
- Increases in critical thinking, writing skills
- Greater appreciation for diversity
- Higher student engagement





How to design HIPs

Appropriate Challenge Real-World Application Time Working on Projects Publicly Demonstrate Learning

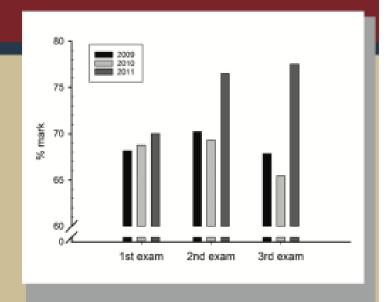
Constructive, Regular Feedback Substantive Interactions with Peers and Faculty

Reflect on Learning Experiences with Diversity

Reflection on Learning

A reflective assignment was used after the first and second exam in 2011

> Performance increased significantly.



REACH OUT TO US:

719.502.3110 HIPS@PPCC.EDU VISIT US: PPCC.EDU/HIPS LIBGUIDES.PPCC.EDU/HIPS

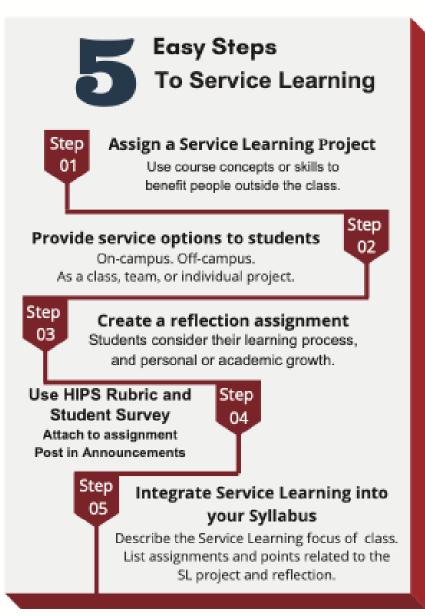


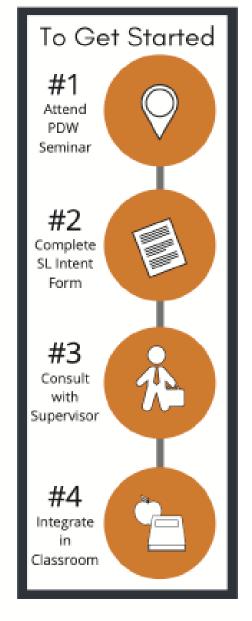


Teach a Service Learning Class

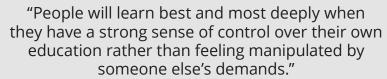
Service-Learning (SL) is a teaching and learning strategy that **integrates meaningful community service** with **course content** and **reflection** to enrich the learning experience, teach social and civic responsibility, and strengthen communicates.

Student Feedback 92% Enjoyed applying knowledge to real world Project positively impacted learning course objectives Increased positive view on serving others













PPCC has developed a collegewide syllabus template to provide students with a clear path for success. Based on student feedback, college support and state directives, a syllabus task force developed an accessible syllabus template that is composed of three components.

- 1. Class information students need to be successful in the immediate course such as contact information, assignments, and grading policies.
- 2. State-determined learning outcomes for each course, and can be found on the PPCC's Master Course Syllabus page (scroll through the alphabet to find your specific course). The specific master course syllabus for your course must be hot linked into the syllabus template for your course.
- 3. The Institutional Syllabus as a hyper link which includes PPCC policy, and the Support Services link which directs student to the many services available to support their success.

The goal of the standard syllabus template is to provide all the material students need for success in manageable pieces through links in the syllabus, Students have the material at their fingertips but do not get overwhelmed with an oversized document.

These can be accessed at ppcc.edu/syllabus

SYLLABI BEST PRACTICES

- Set the tone for the course with welcoming language that invites students into your course
- Communicate your expectations for students in the course and also share what you will provide to them
- Consider questions students may have and be sure to offer answers within your syllabus
- Articulate learning outcomes with course assignments and with the Master Course Syllabi link
- Explicitly explain to students how they can be successful in your course
- Explain the course format
- Detail the time demands for the course so students know how to be successful in your class
- Offer "teasers" to assignments to motivate students and engage them in the learned before class begins
- Share how students can access their grades
- Specify if you have specific attire requirements (for nursing,dental, labs, welding etc.)
- Share your teaching philosophy

- Address technical items (calculator use, D2L, digital homework, online submissions, software, etc.)
- Explain what student conduct in your course means (HINT: You can also do this as a first day activity and let the students create for buy in!)
- Be aware of the length of your syllabus (too long they won't read) and the format (make it easy for them to read)
- The syllabus must be in accessible format for all to enjoy!



Campus Resources



Ryan Schnackel, General Manager 502-2168

Steve Dunn, Course Materials Manager 502-2169

Campus • Room • Phone

Centennial • C102 • 502-2665 Rampart Range • N101 • 502-2664 Downtown Studio • S104 • 502-2663

Hours: M/T 8am-6pm W - F 8am-5pm

Textbook FAQS:

Q: Why do we have to turn in course material orders so early in the semester?

A: The main reason we ask for textbook information so far in advance is that it helps us plan our buyback, which is the first step in the textbook cycle. It also allows us to search and reserve the largest percentage of used books in the secondary market all across the United States for upcoming terms. Course material adoptions due Fall - March 30, Spring - October 30, Summer - March 15

Q: Why are textbooks so expensive?

A: Unlike standard merchandise where the market determines the price, intellectual materials such as textbooks are not market driven. The shelf price of a textbook begins with the publisher's price, which is a higher price compared to more mainstream titles. Textbooks are specialized and do not benefit from economy of scale cost reductions available with increased circulation of a novel or other mainstream publication.

Q: Why can students find cheaper books online?

A: When comparing textbook prices, make sure you are comparing apples to apples. The price may indeed be cheaper, but there is a reason for the price discrepancy. Many times, you may receive a different product than you receive at the Bookstore. Compromised textbooks may be missing components or access codes, counterfeit, international edition, instructor's copy, wrong edition, or simply be a defective book. Some international editions may be in violation of copyright practices and not authorized by the author or publisher, therefore we cannot purchase these editions on campus.

Q: Are faculty required to use the textbook and other materials adopted by my department chair?

A: Yes, the department chair for each discipline selects textbooks and other course materials for all sections unless approved for a pilot. See EP 330 Textbook and Course Materials Procedure for more details.

Q: Where do the Bookstore profits go?

A: The profits earned by the bookstore go back in the college and fund special projects that may not be within our standard operating budget. Expenses like the Child Development Center (CDC), Surveillance Cameras, Food Services Remodel and other non-essential enhancements. Buying books at our bookstore supports the operation of our institution as a whole and makes additional services available to all students adding value to the educational experience.



BE AWARE!

As representatives of the College, you can put the college at risk of violating access to course materials requirements if you refer students to purchase materials off campus.



Patrick Stalnaker, Copy & Print Operations Manager 502-2186

Claudia Smith, Arts Professional I 502-2185

Campus • Room • Phone

Centennial · C101 · 502-2111 **Hours:** M-F 8am-5pm

Who can use the copy center?

Services are available to students, faculty, & staff for both personal and work-related jobs.

When is the copy center open?

The Copy Center is open Monday through Friday, 8am – 5pm.

What services do you offer?

We offer a wide range of printing services to include...

- Color Copies
- Black and white copies
- Posters prints up to 36" wide
- · Coil binding
- Booklet binding
- Folding
- Envelopes
- Business Cards
- Letterhead
- Post Cards
- Design Services
- · Layout Services
- Name tags & door plates

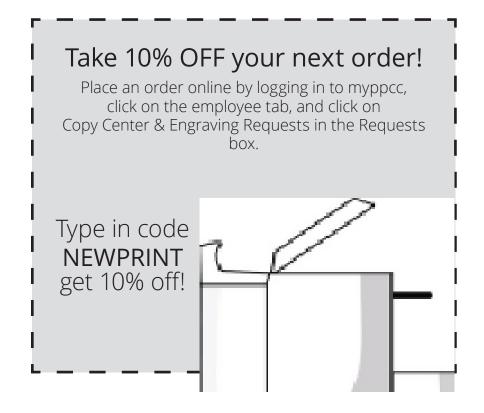
How long do print jobs take?

Most copy projects we can complete the same day. Large orders, design work, and business cards may take longer. Please stop by or call to discuss your project and how we can help you.

Place your print order online

- Login to myPPCC
- Click on the Employee tab
- Click on Copy Center & Engraving requests in the Requests box

At the storefront, browse the featured categories for your print needs.





ITSS Helpdesk 502-4800 option 3

Campus • Room • Phone

Centennial • B201 • 502-2420

Information Technology Support Services (ITSS)

How to access Faculty/Staff Email

There are three different ways to access your email online:

- Go to https://owa.cccs.edu OR
- Go to the PPCC home page, ppcc.edu click on Outlook Web Access (OWA) at the bottom of the page under the Logins column OR
- From the myPPCC dashboard, click on the "Fac/Staff Email" icon

Password criteria

Your password has to be at least fourteen (14) characters and has to contain three (3) out of the four types of characters (upper case letter, lower case letter, number or special character). It is good for 180 days before it expires.

The Outlook Web Access (OWA) login screen will look like this:

Type in your S# in the first box. Your email password is the same password you use to logon to a computer here on campus.

If you have any questions or problems, please do one of the following:

- Call the ITSS Helpdesk at (719) 502-4800 option 3
- Submit an ITSS service request by logging onto myPPCC at my.ppcc.edu.
 Once on myPPCC, select the Employee tab, then click on the Information Technology Requests link inside the Requests channel on the left side of your screen.







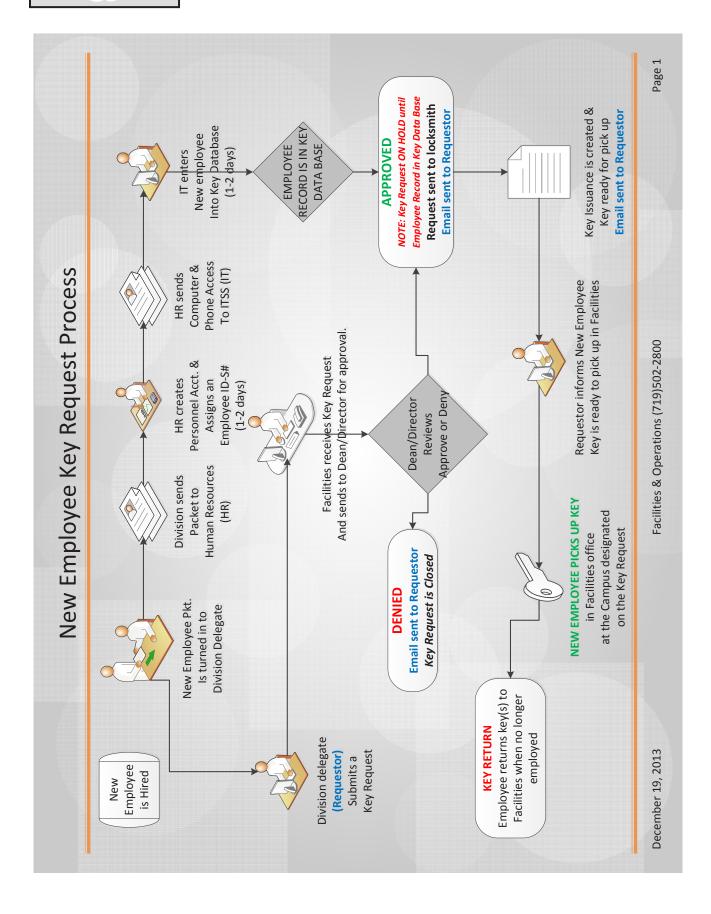
Student Operated

KEPC is student/staff operated. All of the personalities you hear on KEPC are Radio and Television program students at Pikes Peak Community College. This fun experience is a requirement for their Associates of Applied Science degree in Radio and Television. This real life training prepares them for the world of commercial and non-commercial radio, Internet and satellite radio. Listen and enjoy their progress throughout each semester.

When the students are live, please call them about a song you just heard at the **request line (719) 502-3131**. If you miss the on-air personality, the play list on the PPCC website updates regularly with archives available. The station is staffed with students during PPCC regular semesters but not during semester breaks so, during these unstaffed times, the artists and titles of songs are not announced live.

Sit back and enjoy KEPC Maximum Variety, the voice of Pikes Peak Community College available on the Tune In app on your smart phone or at ppcc.edu/kepc. Tune your radio to 89.7 in Colorado Springs, 89.1 in Manitou Springs or in Pueblo at 93.3 FM.

You can email Sharon Hogg, KEPC manager at sharon.hogg@ppcc.edu if you have questions.





Faculty Resources



2021-2022 Instructional Calendar

Open registration ends the business day before each part of term. Instructor signatures are required for registration the first week of class.

No Shows are entered in Self Service Banner and the signed hard copy SSB printouts should be submitted to the division by the "No Show Date[s]" listed for each part of term. No-shows are due approximately 10% into the part of term, providing the class has met at least once prior to the 10% mark. If the class has not met by 10%, then no-shows are due the day after the class meets the first time. Full term standard session class no-shows are due the Friday prior to census.

Final Grades are due the last day of class plus three business days.

Mar 8 M Schedule Available View Only Mar 15 M Registration Begins Aug 23-27 Monday - Friday Fall Orientation (Faculty Duty Days) Sept 6 M Campuses Closed - Holiday Sept 7 T Open-No Classes Nov 24 W Open-No Classes Nov 25 R Closed - Holiday Nov 26-28 FSU Open-No Classes Oct 12 T No Show Due Dec 24-Jan 1 Campuses Closed - Holiday Sept 9 R No Show Due Sept 14 T Drop Date Nov 29 M Withdraw Date Dec 19 U Classes Begin Sept 9 R No Show Due Sept 14 T Drop Date Nov 29 M Withdraw Date Dec 19 U Classes Begin Sept 9 R No Show Due Sept 14 T Drop Date Dec 19 U Classes End Dec 19 U Classes Begin Sept 9 R No Show Due Sept 14 T Drop Date Dec 19 U Classes Begin Sept 9 R No Show Due Sept 14 T Drop Date Dec 19 U Classes End Dec 22 W Grades Due 15Tri-semester (5 weeks) TR1 Aug 30 M Classes Begin Dec 19 U Classes Begin Sept 14 T Sept 1 W No Show Due Dec 22 W Grades Due 12-Week Session F12 Sept 20 M Classes Begin Sept 27 M Withdraw Date Dec 28 T No Show Due Oct 4 M Drop Date 2nd Tri-semester (5 weeks) TR2
Mar 15 M Registration Begins Aug 23-27 Monday - Friday Fall Orientation (Faculty Duty Days) Sept 6 M Campuses Closed - Holiday Sept 7 T Open-No Classes Nov 24 W Open-No Classes Nov 25 R Closed - Holiday Nov 26-28 FSU Open-No Classes Oct 12 T No Show Due Dec 24-Jan 1 Campuses Closed - Holiday Sept 9 R No Show Due Sept 14 T Drop Date Nov 29 M Withdraw Date Sept 14 T Drop Date Nov 29 M Withdraw Date Sept 14 T Drop Date Nov 29 M Withdraw Date Dec 29 W Grades Due Sept 14 T Drop Date Sept 14 T Surphy Date Sept 15 U Classes Begin Sept 16 M Show Due Sept 17 Tri-semester (5 weeks) TR1 Sept 18 M Show Due Sept 19 U Classes Begin Sept 20 M Show Due Sept 3 F Drop Date Sept 27 M Withdraw Date Sept 28 T No Show Due Oct 4 M Drop Date In I
Aug 23-27 Monday - Friday Fall Orientation (Faculty Duty Days) Sept 6 M Campuses Closed - Holiday Sept 7 T Open-No Classes Nov 24 W Open-No Classes Nov 25 R Closed - Holiday Nov 26-28 FSU Open-No Classes Oct 12 T No Show Due Dec 24-Jan 1 Campuses Closed - Holiday Sept 9 R No Show Due Sept 14 T Drop Date Nov 29 M Withdraw Date Sept 14 T Drop Date Nov 29 M Withdraw Date Dec 19 U Classes Begin Sept 19 R No Show Due Sept 14 T Drop Date Nov 29 M Withdraw Date Dec 19 U Classes Begin Sept 14 T Sept 14 T Sept 14 T Sept 15 Weeks) Sept 15 Week Session F12 Sept 16 M Campuses Closed - Holiday Sept 17 Drop Date Sept 18 Withdraw Date Dec 19 U Classes Begin Sept 19 U Classes Begin Sept 27 M Withdraw Date Sept 28 T No Show Due Oct 4 M Drop Date Sept 28 T Solve Show Due Oct 4 M Drop Date Sept 26 M Sept 17 Sept 27 M Sind Withdraw Date Sept 27 M Grades Due Sept 28 T Grades Due Sept 27 M Grades Due Sept 28 T Grades Due Sept 29 M Grades Due Sept 20 M Gr
Fall Orientation (Faculty Duty Days) Sept 6 M Campuses Closed – Holiday Sept 7 T Open-No Classes Nov 24 W Open-No Classes Nov 25 R Closed - Holiday Nov 26-28 FSU Open-No Classes Oct 12 T No Show Due Dec 24-Jan 1 Campuses Closed - Holiday Sept 9 R No Show Due Sept 14 T Drop Date Nov 29 M Withdraw Date Sept 14 T Drop Date Nov 29 M Withdraw Date Dec 22 W Grades Due 15-Week Session F15 Nov 29 M Withdraw Date Dec 19 U Classes Begin Nov 29 M Grades Due 15-Tri-semester (5 weeks) TR1 Nov 29 M Withdraw Date Dec 19 U Classes Begin Sept 14 T Sprop Date Nov 29 M Withdraw Date Dec 19 U Classes End Dec 19 U Classes Begin Sept 14 T Sprop Date Sept 14 T Sprop Date Nov 29 M Withdraw Date Dec 19 U Classes End Dec 19 U Classes End Dec 19 U Classes Begin Dec 19 U Classes End Dec 19 U Classes Begin Dec 19 U Classes Begin Dec 19 U Classes End Dec 19 U Classes Begin Dec 19 U D Classes Begin Dec 19 U D Classes Begin Dec 19 U D Classes Begin
Sept6MCampuses Closed – Holiday SeptDec19UClasses End Grades DueNov24WOpen-No Classes NovLate Start (10 weeks) LATNov25RClosed - Holiday Open-No ClassesOct6WClasses BeginNov26-28FSUOpen-No ClassesOct12TNo Show DueDec24-Jan 1Campuses Closed - HolidayOct18MDrop Date15-Week Session F15Dec6MWithdraw DateAug30MClasses BeginDec19UClasses EndSept9RNo Show DueDec22WGrades DueSept14TDrop DateDrop DateDec22WGrades DueDec19UClasses EndSept1WNo Show DueDec29MWithdraw DateSept3FDrop DateDec22WGrades DueSept3FDrop Date12-Week Session F12Sept20MClasses BeginOct5TClasses EndSept28TNo Show DueOct5TClasses EndOct4MDrop Date2nd Tri-semester (5 weeks) TR2
Sept 7 T Open-No Classes Nov 24 W Open-No Classes Nov 25 R Closed - Holiday Nov 26-28 FSU Open-No Classes Oct 12 T No Show Due Dec 24-Jan 1 Campuses Closed - Holiday Sept 9 R No Show Due Sept 14 T Drop Date Nov 29 M Withdraw Date Dec 19 U Classes Begin Nov 29 M Withdraw Date Dec 19 U Classes Begin Dec 19 U Classes Begin Dec 19 U Classes Begin Sept 19 U Classes Begin Sept 19 U Classes Begin Sept 19 U Classes Begin Dec 19 U Drop Date
Nov 24 W Open-No Classes Nov 25 R Closed - Holiday Nov 26-28 FSU Open-No Classes Dec 24-Jan 1 Campuses Closed - Holiday 15-Week Session F15 Aug 30 M Classes Begin Sept 9 R No Show Due Sept 14 T Drop Date Nov 29 M Withdraw Date Dec 19 U Classes End Dec 19 U Classes Begin Dec 22 W Grades Due 12-Week Session F12 Sept 20 M Classes Begin Sept 28 T No Show Due Oct 4 M Drop Date Late Start (10 weeks) LAT
Nov 25 R Closed - Holiday Nov 26-28 FSU Open-No Classes Dec 24-Jan 1 Campuses Closed - Holiday 15-Week Session F15 Aug 30 M Classes Begin Sept 9 R No Show Due Sept 14 T Drop Date Nov 29 M Withdraw Date Dec 19 U Classes End Dec 22 W Grades Due 12-Week Session F12 Sept 20 M Classes Begin Sept 28 T No Show Due Oct 4 M Drop Date Oct 4 M Drop Date Classes Begin Oct 12 T No Show Due Dec 12 T No Show Due Dec 6 M Withdraw Date Dec 6 M Withdraw Date Dec 19 U Classes End Dec 22 W Grades Due 15-Tri-semester (5 weeks) TR1 No Show Due Sept 1 W No Show Due Sept 3 F Drop Date Sept 27 M Withdraw Date Oct 5 T Classes End Oct 8 F Grades Due 2nd Tri-semester (5 weeks) TR2
Nov 26-28 FSU Open-No Classes Dec 24-Jan 1 Campuses Closed - Holiday 15-Week Session F15 Aug 30 M Classes Begin Sept 9 R No Show Due Sept 14 T Drop Date Nov 29 M Withdraw Date Dec 19 U Classes End Dec 19 U Classes Begin Sept 29 W Grades Due 15-Week Session F12 Sept 20 M Classes Begin Sept 28 T No Show Due Oct 4 M Drop Date 12-Week Session F12 Sept 20 M Classes Begin Sept 28 T No Show Due Oct 4 M Drop Date 12-Week Session F12 Sept 20 M Classes Begin Sept 28 T No Show Due Oct 4 M Drop Date 12-Week Session F12 Sept 20 M Classes Begin Sept 28 T Show Due Oct 5 T Classes End Oct 5 T Grades Due 12-Weeks Session F12 Sept 27 M Withdraw Date Oct 5 T Classes End Oct 5 T Grades Due Oct 75 T Classes End Oct 8 F Grades Due Oct 75 T Classes End Oct 75 T Classes En
Dec 24-Jan 1 Campuses Closed - Holiday 15-Week Session F15 Aug 30 M Classes Begin Sept 9 R No Show Due Sept 14 T Drop Date Nov 29 M Withdraw Date Dec 19 U Classes End Dec 22 W Grades Due Dec 22 W Sept 1 W No Show Due Dec 22 W Grades Due Dec 22 W Grades Due 12-Week Session F12 Sept 20 M Classes Begin Sept 28 T No Show Due Oct 4 M Drop Date 2nd Tri-semester (5 weeks) TR1 Classes End Oct 5 T Classes End Oct 8 F Grades Due 2nd Tri-semester (5 weeks) TR2
The first semants of the fir
Aug 30 M Classes Begin Sept 9 R No Show Due Sept 14 T Drop Date Nov 29 M Withdraw Date Dec 19 U Classes Begin Dec 19 U Classes Begin Dec 22 W Sept 1 W No Show Due Dec 22 W Grades Due 15T Tri-semester (5 weeks) TR1 Aug 30 M Classes Begin Sept 20 M Grades Due 12-Week Session F12 Sept 20 M Classes Begin Sept 28 T No Show Due Oct 4 M Drop Date 2nd Tri-semester (5 weeks) TR2
Sept 9 R No Show Due Sept 14 T Drop Date Nov 29 M Withdraw Date Dec 19 U Classes End Dec 22 W Grades Due 15T Tri-semester (5 weeks) TR1 Aug 30 M Classes Begin Sept 20 M Grades Due 12-Week Session F12 Sept 20 M Classes Begin Sept 28 T No Show Due Oct 4 M Drop Date Dec 22 W Grades Due 15T Tri-semester (5 weeks) TR1 Aug 30 M Classes Begin Sept 1 W No Show Due Sept 1 W No Show Due Sept 3 F Drop Date Sept 27 M Withdraw Date Oct 5 T Classes End Oct 5 T Grades Due 2nd Tri-semester (5 weeks) TR2
Sept 14 T Drop Date Nov 29 M Withdraw Date Dec 19 U Classes End Dec 22 W Grades Due 12-Week Session F12 Sept 20 M Sept 28 T No Show Due Oct 4 M Drop Date No Show Due 12-Week Session F12 Sept 20 M Classes Begin Sept 28 T No Show Due Oct 4 M Drop Date 18T Tri-semester (5 weeks) TR1 Aug 30 M Classes Begin Sept 1 W No Show Due Sept 1 W No Show Due Sept 27 M Withdraw Date Oct 5 T Classes End Oct 5 T Classes End Oct 8 F Grades Due 2nd Tri-semester (5 weeks) TR2
Nov 29 M Withdraw Date Dec 19 U Classes End Dec 22 W Grades Due 12-Week Session F12 Sept 20 M Classes Begin Sept 28 T No Show Due Oct 4 M Drop Date Prop Date No Show Due
Dec 19 U Classes End Due Sept 1 W No Show Due Dec 22 W Grades Due Sept 3 F Drop Date Sept 20 M Classes Begin Oct 5 T Classes End Sept 28 T No Show Due Oct 8 F Grades Due Oct 4 M Drop Date 2nd Tri-semester (5 weeks) TR2
Dec 22 W Grades Due Sept 3 F Drop Date 12-Week Session F12 Sept 20 M Classes Begin Sept 28 T No Show Due Oct 4 M Drop Date Sept 2nd Tri-semester (5 weeks) TR2
12-Week Session F12 Sept 20 M Classes Begin Sept 28 T No Show Due Oct 4 M Drop Date Sept 2m Tri-semester (5 weeks) TR2 Withdraw Date Classes End Classes End Grades Due Classes End Clas
Sept 20 M Classes Begin Sept 28 T No Show Due Oct 4 M Drop Date Oct 5 T Classes End Oct 8 F Grades Due 2nd Tri-semester (5 weeks) TR2
Sept 28 T No Show Due Oct 8 F Grades Due Oct 4 M Drop Date 2nd Tri-semester (5 weeks) TR2
Oct 4 M Drop Date <u>2nd Tri-semester (5 weeks) TR2</u>
Nov 30 T Withdraw Date Oct 6 W Classes Begin
Dec 19 U Classes End Oct 8 F No Show Due
Dec 22 W Grades Due Oct 11 M Drop Date
1st Bi-semester (7 1/2 weeks) BI1 Nov 2 T Withdraw Date
Aug 30 M Classes Begin Nov 9 I Classes End
Sept 3 F No Show Due NoV 12 F Grades Due
Sept 8 W Drop Date <u>3rd Tri-semester (5 weeks) TR3</u>
Oct 12 T Withdraw Date Nov 10 W Classes Begin
Oct 24 U Classes End Nov 15 M No Show Due
Oct 27 W Grades Due Nov 15 M Drop Date
2 nd Bi-semester (7 1/2 weeks) BI2 Dec 13 M Withdraw Date
Oct 25 M Classes Regin Dec 19 U Classes End
Oct 29 F No Show Due Dec 22 W Grades Due
Nov 1 M Drop Date *Faculty Duty Days
Dec 7 T Withdraw Date Grades due on Dec 22
Dec 19 U Classes End *Faculty must work the 11 specified duty days and choose 5 additional
Dec 22 W Grades Due optional duty days between Mon and Sat, when the college is normally
onen There are 150 teaching days and 10 days and 10 days. There are 75
open. There are 150 teaching days and 16 duty days. There are 75 teaching days during fall and 75 teaching days during spring semester.

Faculty are required to work 166 days. Published by Instructional Services

06/25/2020



2021-2022 Instructional Calendar

Open registration ends the business day before each part of term. Instructor signatures are required for registration the first week of class.

No Shows are entered in Self Service Banner and the signed hard copy SSB printouts should be submitted to the division by the "No Show Date[s]" listed for each part of term. No-shows are due approximately 10% into the part of term, providing the class has met at least once prior to the 10% mark. If the class has not met by 10%, then no-shows are due the day after the class meets the first time. Full term standard session class no-shows are due the Friday prior to census.

Final Grades are due the last day of class plus three business days.

0 - 1 00	00 5000	2001	Mask		- II:	- (4E alsa) 14/40
Spring 2022 [202230]			_			e (15 weeks) WKC
Oct 11, 20		Schedule Available View Only	Jan	21	F	Classes Begin
Oct 18, 20		Registration Begins	Jan	31	М	No Show Due
Dec 24-Jar		ampuses Closed - Holidays	Feb	7	М	Drop Date
Jan 10-14	Monday		Apr	18	M	Withdraw Date
		Prientation (Faculty Duty Days)	May	10	Ţ	Classes End
Mar 21-25	Open-No	o Classes (SPRING BREAK)	May	13	F	Grades Due
*May 14	S	Graduation Ceremony	<u>Late S</u>	tart (1	<u> 0 we</u>	<u>eks) LAT</u>
15-Week S	ession F1	5	Feb	23	W	Classes Begin
Jan 19	W	Classes Begin	Mar	1	Τ	No Show Due
Jan 31	M	No Show Due	Mar	7	M	Drop Date
Feb 3	R	Drop Date	Apr	25	M	Withdraw Date
April 18	M	Withdraw Date	May	10	Т	Classes End
May 10	T	Classes End	May	13	F	Grades Due
May 13	Ė	Grades Due	1st Tri-	seme	ster	(5 weeks) TR1
,			Jan	19	W	Classes Begin
12-Week S			Jan	21	F	No Show Due
Feb 7	M	Classes Begin	Jan	24	M	Drop Date
Feb 15	T	No Show Due	Feb	15	Т	Withdraw Date
Feb 21	M	Drop Date	Feb	22	Ť	Classes End
April 21	R	Withdraw Date	Feb	25	F	Grades Due
May 10	T	Classes End		-		(5 weeks) TR2
May 13	F	Grades Due	Feb	23	W	Classes Begin
1st Bi-seme	ster (7 1/2	weeks) BI1	Feb	28	M	No Show Due
Jan 19	W	Classes Begin	Feb	28	М	Drop Date
Jan 24	M	No Show Due	Mar	28	M	Withdraw Date
Jan 26	W	Drop Date	-	<u>5</u>	T	Classes End
Mar 3	R	Withdraw Date	Apr	8	F	Grades Due
Mar 15	T	Classes End	Apr			
Mar 18	F	Grades Due				(5 weeks) TR3
2nd Ri-semi	ester (7 1/2	? weeks) BI2	Apr	6	W	Classes Begin
Mar 16	W	Classes Begin	Apr	8	F	No Show Due
Mar 28	M	No Show Due	Apr	11	M	Drop Date
Mar 28	M	Drop Date	May	3	T	Withdraw Date
Apr 28	R	Withdraw Date	May	10	T	Classes End
May 10	T	Classes End	May	13	F	Grades Due
May 13	F	Grades Due	*Faculty	Duty D	avs	
iviay 13	ı	Olades Due	Grados			2

Faculty Duty Days
Grades due on May 13

Published by Instructional Services

Approved by the College Leadership Team

^{*}Faculty must work the 11 specified duty days and choose 5 additional optional duty days between Mon and Sat, when the college is normally open. There are 150 teaching days and 16 duty days. There are 75 teaching days during fall and 75 teaching days during spring semester. Faculty are required to work 166 days.



Open Educational Resources (OER)

Contact

https://libguides.ppcc.edu/OER

What Is OER?

Open Educational Resources (OER), are "educational materials that are freely accessible and openly licensed, allowing you to adapt, share, or use; with limited or no restrictions"

Basically, they can be textbooks, learning materials, or even software that are under a copyright license that allows you to: Retain, Reuse, Revise, Remix, and Redistribute.

Why Use OER?

OER provides benefits to our students financially and academically:

- Cost With the cost of textbooks so high, OER has been cited as one way to lower costs for students.
- Academic Performance Studies have shown, that the use of OER can help students in terms of grades, retention, and course completion.
- Gives You The Power You can choose what content you wish to keep, alter, update, or delete. No publisher involved!

Can I Use OER at PPCC?

Yes you can!

Promoting Advancement & Growth for Educators Program

Promoting Advancement and Growth for Educators Program Snapshot

What is PAGE?

The Promoting Advancement and Growth for Educators (PAGE) Program is one of five programs made available through PPCC's Center for Excellence in Teaching and Learning (CETL). PAGE is a voluntary, self-paced program that encourages adjuncts to take advantage of professional development opportunities both inside and outside of the college. Adjunct Instructors are given an opportunity to "earn" while they continue to "learn."

CETL understands that <u>one size does NOT fit all</u> when it comes to Professional Development. We all have different needs, interests, academic disciplines, and ideas about teaching. This means that you choose:

- The professional development opportunities/workshop.
- What takeaway you will use for reflection.
- The ways to implement what you learned into your PPCC classroom.
- How to assess the effectiveness/success of the implemented idea.

Criteria

- 1. Complete & submit Intent Form.
 - o Professional Development Units (PDUs) are not earned until CETL approves your Intent Form.
 - Obtain chair signature acknowledging desire to participate in PAGE
- 2. Earn 16 PDUs per Tier
 - Professional development can include
 - o classes taken during Professional Development Week (PDW)
 - training in your department that is teaching specific
 - Other PPCC programs like Mental Health First Aid or Boot Camp... and more!
 - o Apply up to 8 PD units you earned outside of PPCC per tier
 - o discipline-specific like a local, regional or national conferences
 - graduate-level classes
 - o webinars or trainings that are specific to your content or relating to teaching
- 3. Apply to May Institute
 - o after teaching at PPCC 4 or more semesters for Tier 2 and after teaching two or more additional semesters for Tier 3 and again for Tier 4
 - o earn a Meets Expectations (or better) on most recent teaching evaluation
 - successfully complete 16 PDUs
 - May Institute application chair signature required
- 4. Present at May Institute by sharing reflection of professional development you attended, ideas implemented in the classroom, and how you assessed the effectiveness of those ideas.
- 5. Earn pay increase!

Note: PDUs are **not** grandfathered into the Promoting Advancement and Growth for Educators Program.

For more information, visit: <u>libguides.ppcc.edu/cetl/home</u>

Faculty Senate

PURPOSE STATEMENT

The Faculty Senate is an elected group of representatives that serves as the voice of the faculty. We are a self-governing, advocacy group devoted to and empowered to promote and facilitate academic excellence. Faculty Senate is the liaison to the administration in all areas of instruction and in matters that affect faculty.

Faculty Senate Meeting Attendance Month XX, 20XX

XXX Campus Room **XXXX**

<u>Senators:</u> <u>Alternates:</u>

Business, Public Service	e & Social Sciences	Business, Public Service 8	k Social Sciences
James DeHerrera		Deb Licht	
Rick Foster Vice President			
Monica Novack			
Communications, Huma	anities & Technical Studies	Communications, Human	ities & Technical Studies
Amy Cornish		Glenn Rohlfing	
Dan Shaw		Brian Wheeler	
Kate Pagel			
Math & English		Math & English	
Christine Arnold		Billie Jo Giles	
Sylva Miller Secretary		Jen Holmes	
Deidre Schoolcraft President			
Medical Sciences		Medical Sciences	
Joseph Miller		None	
Amy Reed			
Ben Roberts			
Natural & Physical Sciences		Natural & Physical Science	es
Liz Coelho		Kyle Anibas	
Jennifer Swartz		Andrea Schantz Wilcox	
Larry Threlfall			

Dean of Students

Contact

Nichole Pritchett-Hilliard, Dean of Students Office: 719-502-2367

Campus • Room • Phone

Centennial · A104 · 502-2367 **Hours:** M – F 8am–5pm

How to report...

Visit:

- 1. ppcc.edu/concern
- 2. Click on the third link on the page: Student Conduct Issue or Concerning/Disturbing Student Behavior.
- 3. In the "What are you reporting?" section, choose:
 Student Conduct Issue or Distressing/ Disturbing
 Student Behavior.
- **4.** Fill out the report as objectively and completely as possible.
- 5. Still unsure of what to do or have questions before you report?
 We're a phone call away!

Our mission

The Dean of Students Office supports a productive and safe learning environment through investigation and resolution of violations of the College's Student Code of Conduct. In each case, the Dean of Students is committed to providing an equitable and respectful disciplinary process that upholds the rights of all students, while fostering the development of student responsibility and life skills.

What every faculty member needs to know:

CONTACT Campus Police if you feel unsafe. Dial 911.

OWN your class — set expectations and address misconduct with students respectfully and privately when it happens.

NOTIFY your Department Chair and the Dean of Students
Office when incidents occur.

DESCRIBE events completely and objectively in your report.

UNDERSTAND email is discoverable, so communicate wisely.

CALL the Dean of Students Office with questions about the disciplinary process and student misconduct concerns.

TOGETHER, we collaborate to ensure every student has access to a productive educational opportunity!

Code of Conduct

ppcc.edu/app/catalog/current/ student-code-of-conduct.htm

In EXTREME cases, it may be necessary to escalate the issue directly to DEAN OF STUDENTS at 719-502-2367

Helpful tips:

- Talk with your Program
 Chair about your Division's expectations for classroom management and reporting so you understand what's expected before you need to know.
- What seems logical and appropriate to you may not be to students, so talk with your class about your expectations and be prepared to remind them when their choices in the classroom are less-than-acceptable.
- Allowing negative behavior to persist is perceived by students as your approval of their conduct. Set parameters, and be prepared to act on them.
- Be consistent.
- Report, report, report! If in doubt, fill it out! You don't know if a student has a misconduct record, but we do. Submitting the report is your way of documenting an incident.
- What you do matters! You are in a unique position to help our fantastic PPCC student body transition into greatness, so enjoy what you do!
- This holds true for classroom management. There are many right ways to create successful interactions between you and your students, and yours will look different from those of your colleagues.

You cannot put the same shoe on every foot.

-Publilius Syrus

(Notify your DIVISION DEAN as soon as possible)

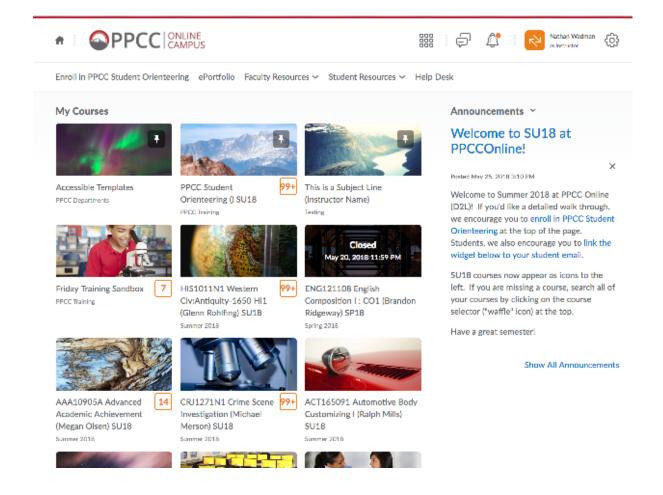


Campus • Room • Phone

Centennial • A229 • 502-3555

Our online learning environment is called PPCC Online Campus, which operates on the D2L platform. PPCC Online Campus can be found directly at http://ppcc.Desire2Learn.com - or on the Faculty tab of the MyPPCC portal my.ppcc.edu

Here's a screenshot of the front page:



Important facts about eLearning at PPCC:

To log into the PPCC Online Campus, use the same login as you use to access the Portal

D2L supports many browsers, including Edge, Firefox, Chrome and Safari. If one doesn't work for you, try another.

When communicating with students, please only use ppcc.edu email for both send/receive functionality. Remember ONLY communicate with your students using official PPCC email: @ student.cccs.edu and @ppcc.edu. D2L also has links available to send students emails.

Need Support? Check out our Faculty Support Blog at: ppcconline.blog



Contact

Kristi Johnson, Coordinator of Recreation & Fitness Center 502-2028

Campus • Room • Phone

Centennial • A262 • 502-255 **Hours:** M -Th 7am-8pm

F 7am-6pm S 8am-Noon



Recreation & Sports Programming

This offers intramural activities throughout the semester such as Open Gym.

Students and Staff can borrow a basketball to shoot hoops, and can participate in other recreational opportunities.

Students may form sports clubs and/or participate in athletic teams.

Coed Karate, Volleyball, Soccer

Stop by the Gym/
Fitness Center for more
information or log onto the
PPCC Website and access
"Upcoming Events" to see
a current listing of college
activities go to:
ppcc.cccoes.ed

Employee wellness policies & procedures

A fitness assessment (for insurance and liability reasons, you only do what you are able to do) is required for all members prior to using the Fitness Center. After you have completed your assessment you need to go to Student Life to get your Employee Wellness ID.

All FC participants must have a PPCC ID card to use the fitness center. You will not be allowed to stay if you do not have it. All participants scan their card into the computer.

ALL FC participants must have a workout towel with them at all times. If you do not bring your own you may rent one from the FC for \$1.00

Please wear proper work out attire for safety and sanitary reasons. Work out attire for our center includes shorts or sweats, a T-shirt with sleeves (no tank tops or sleeveless shirts), and gym shoes.

All members must log in and out of the computer and sign in on the "Fitness Center Daily Workout Log" located on the counter in the Fitness Center Office.

Children are not allowed in the Fitness Center. As in other areas of the college, children cannot be left unattended.

Please do not use your cell phone while using the equipment. Please stop working out and step to the side if you need to make a call. We also ask you to refrain from reading on the treadmills. If you decide to use your cell phone or read while on the equipment it is at your own risk.

Please return work-out equipment that you used to its proper place.

Lockers: Current members may check out lockers at no charge. Bring a lock, find a locker without a lock on it, and check it out by giving the office staff your name and the locker number. The Fitness Center staff is not responsible for any theft or loss of personal property. Please use a lock.

You must be logged off the computer and be out of the locker room by the posted closing time for that day. Please do not ask the staff to stay after hours.

The circuit equipment is part of a class. All wellness members must yield to students who are working on their grade.

Over-exercise warning signs:

During exercise, watch out for:

- dizziness
- significant breathlessness
- nausea
- excessive heart rate
- undue fatigue
- tightness of chest

A current student, employee, or wellness I.D. is required at all times when using the fitness center





Contact

Kim Hennessy, Interim Director 502-2006

Laura Genschorck, Benefits & Risk Coordinator 502-2005

Campus • Room • Phone

Centennial • B200 • 502-2600 **Hours:** M – F 8am–5pm



EMPLOYEE I.D. CARD

You may obtain an employee identification card at orientation or in B-229. This card provides you with:

- Discounts at the bookstore
- Ability to check out materials at the PPCC library.

Other Discounts Benefit Hub

For State of Colorado Employee discounts visit:

https://stateofcolorado.benefithub.com

World Arena/Pikes Peak Center

Go to:

worldarena.com/grouporders Information regarding events available for group discounts is listed. To order tickets, use:

Password: GROUPSAVE REMEMBER, IT'S CASE SENSITIVE

QUICK TIPS:

FERPA (Family Education Rights and Privacy Act)

FERPA was enacted to protect student records from unauthorized use and provide the right to parents and students to inspect, correct, and control who will have access to their records. The legal citation is found in U.S. Code 20 USC 123g, including all amendments. FERPA regulations are found in the Federal Register (34 CRF Part 99).

FERPA gives parents certain rights with respect to their children's education records. These rights transfer to the student when he or she reaches the age of 18 or attends a school beyond the high school level. Students to whom the rights have transferred are "eligible students."

Who is protected?

Every student who has reached age 18 or who attends a postsecondary institution (past or present) is protected. Written permission is required from a student for anyone to access his or her records for information not included in "Directory Information." Pikes Peak Community College lists "Directory Information" as name, dates of attendance, most recent other institution attended, major field of study and degrees and awards received.

What constitutes an educational record?

Educational records are those records directly relating to a student and maintained by the institution on paper (typed or hand-written), print, film, microfilm, microfiche, tape or electronics which contain personally identifiable information. Examples are date and place birth, parents and guardian addresses and where they may be contacted

in an emergency, grades, test scores, courses taken, academic specialization and activities, official letters about student's status in school, et cetera.

Who may have access?

Faculty and staff of the College may have access if the information is necessary for the performance of the legitimate duties of their offices. Parent and/or guardian may have access with a written release from the student. Please contact Human Resource Services at 502-2600 for a list of others who have authorized access to student records.

Actions that may constitute a FERPA violation:

- Placing graded papers on a desk for students to pick up (there is a chance that students will see each other's grades);
- Publicly speaking to a student regarding a grade, OASIS accommodation or class progress;
- Speaking to a parent about an eligible student's educational record without a signed FERPA release.

Medical Emergencies in the Classroom

Dial 911



TITLE IX

Preventing and reporting sexual harassment and sexual misconduct

Pikes Peak Community College is firmly committed to maintaining a work and learning environment where students, faculty, and staff are treated with dignity and respect. Sexual harassment, sexual misconduct and acts of discrimination are illegal, often demeaning for the individual student or employee, and can disrupt the College's positive learning and working environment. As such, all members of the College community have a responsibility to be aware of what behaviors constitute these actions/offenses and to help create an environment free of harassment or discrimination. For more information on how to report and the PPCC employees' obligation to report, visit the Human Resource Services website at: ppcc.edu/ human-resource-services/sexualharassment.

Subpoena's

If you are served with a subpoena to produce records or testify and it is job related, please contact Human Resource Services, Mr. Carlton Brooks, 502-2600.

Email

Faculty and students are given email accounts by PPCC and are expected to utilize these accounts for any official, class related correspondence. Faculty and staff are responsible for checking email for official notifications.

Where do I find my pay stub? my W-2 information?

Paystubs are located on the Employee Portal. To access the portal, go to the PPCC homepage and click Login – My PPCC. Log in using your S number and password.

Click on the "Employee" tab. On the left side, under "Employment Details" you will be able to access your pay stub, W-2 and direct deposit information.

How do I change my address or personal information with PPCC?

To change your address or phone number, contact Human Resource Services for an employee demographic form and submit the updated card to Human Resource Services.

Change of name or Social Security Number: The only acceptable form of documentation for staff/faculty/ student employees to change their name or Social Security number is a new Social Security Card that reflects the revised name and/ or SSN. You can apply for a new Social Security Card through your local Social Security Administration Office or visit: ssa-custhelp.ssa.gov/app/answers/detail/a_id/251. All employees must submit name and/ or SSN changes to their Human Resources Department.

Change to W-4:

W-4 forms are available at Human Resource Services or under "forms" on the Portal. Completed forms must be returned to Human Resource Services.

When will I receive my first paycheck?

Instructors are paid on the bi-weekly payroll which is every other Friday. Typically the first payment is four weeks after the start of the semester as there is a two week lag in our bi-weekly payroll system. Please check with your division administrative staff to see exactly when they have submitted all of the information for payroll processing and they can then identify your first pay date. The total amount you are paid for the class is divided into equal installments over the course of the semester. Prepayment is not allowed.

What should I do if I am injured at PPCC?

It is imperative to promptly report all injuries!

If the accident is serious, call 911 and Campus Police at 502-2911. You will need to fill out a First Report of Injury as soon as possible.

If the accident is not life threatening, go to the Campus Police office A100 on the Centennial campus.

The Campus Police Officer will have you fill out a First Report of Injury and will give to authorization to receive medical treatment.

Ensure that any witnesses also complete a Witness Statement Report with the Campus Police Officer

Questions? Please contact Laura Genschorck at 502-2005.



Safety & Emergency Preparedness

Contact

James Barrentine, Chief of Police & Director of Emergency Management 502-2148

<u>Campus • Room • Phone</u>

Centennial • A100 • 502-2900 Rampart Range • N106 • 502-2900 Downtown Studio • S101 • 502-2900 CHES • 214 • 502-2900

Hours: M – F 8am–8pm

Administrative Hours: M - F 8am-5pm

www.ppcc.edu/campus-police

Remember:

- You are responsible for your own safety.
- Those who prepare are better able to take care of themselves and others in an emergency.
- Preparedness is everyone's responsibility.

Resources:

Campus Police Department

webpage: ppcc.edu/campus-police

- Also linked on the bottom of the ppcc.edu homepage
- Emergency videos available:
 - Basic Emergency Procedures at PPCC
 - Run, Hide, Fight: Surviving an Active Shooter event
 - Automatic External Defibrillator (AED) Training
 - Evacuation Chair Training and more!

Emergency Response Guides

- Available online
- Also available in print in every on campus room

Emergency Notification System

Registered students and/or employees are automatically subscribed into this system, with no action required on your part.

Tips:

- Be familiar with emergency procedures.
- Know locations of exits, fire extinguishers, and AEDs.
- Practice situational awareness.
- Secure personal belongings at work and in vehicles.
- Use the buddy system and/or ask for officer escort after dark.
- Keep offices and classrooms locked.

Procedures:

In case of emergency, dial 911 from any campus phone or your personal cell phone. Follow up by calling 502-2911 (extension 2911 on any campus phone).

Fire Alarms

Evacuate when a fire alarm sounds Assist other is needed..

Move at least 150 feet from the building. Do not stand in roadways or block access for emergency vehicles. Avoid courtyards when possible.

DO NOT re-enter the building until directed to do so by Campus Police.

Lock Down

Campus is locked and secured against a threat (active shooter or hostile threats near campus).

Shelter-In-Place

Take refuge and/or stay in a building for safety (severe weather, hazardous material spills, or other situations requiring people to stay indoors). Be prepared to evacuate or move to another location.





Civil Rights and Sexual Misconduct Resolution Process

Reference: Board Policy (BP) 19-60; System Procedure (SP) 19-60

Application: This procedure applies all students, employees, authorized volunteers, guests, and visitors of the Community Colleges within CCCS. Allegations that an individual has engaged in any discriminatory, harassing, and/or retaliatory behavior, including Sexual Misconduct, after the effective date of this procedure will be resolved under this procedure.

Basis: BP 19-60 provides that individuals affiliated with PPCC shall not discriminate or harass on the basis of sex, gender, race, color, age, creed, national or ethnic origin, ancestry, physical or mental disability, familial status, veteran or military status, pregnancy status, religion, genetic information, gender identity, sexual orientation, or any other protected class or category under applicable local, state or federal law (also known as "civil rights laws"), in connection with employment practices or educational programs and activities (including in admissions). BP 19-60 further provides that individuals affiliated with PPCC shall not retaliate against any person who opposes discrimination, harassment or retaliation, or participates in any complaint or investigation process.

Filing a Complaint: Any person who believes they have been subjected to a civil rights violation should follow this procedure to report their concerns. PPCC will act on any complaint brought to the attention of the Title IX/EO Coordinator that is made under this procedure.

Preliminary Steps and Timeline: Upon receipt of a complaint, the Title IX/EO Coordinator will review the complaint to determine whether the complaint alleges sufficient information to support that a civil rights violation has occurred (reasonable cause). If the Title IX/EO Coordinator is unable to make this determination in reviewing the complaint alone, the Title IX/EO Coordinator may, at their discretion, reach out to the Complainant or others, as relevant, for clarification and/or additional information.

If no reasonable cause is found to initiate a formal investigation, the Title IX/EO Coordinator shall inform the Complainant of this decision and discuss other options for addressing the reported concerns.

If there is reasonable cause and the Complainant wishes to proceed, the Title IX/EO Coordinator will initiate an informal resolution or a formal investigation. If the Complainant does not wish to proceed, the Title IX/EO Coordinator will give consideration to the Complainant's preference, but reserves the right, when necessary to protect the PPCC community, to initiate an informal resolution or formal investigation of the complaint. The Title IX/EO Coordinator also reserves the right to initiate an investigation and resolve a complaint without a participating or identifiable Complainant.

Interim Actions: The Title IX/EO Coordinator may implement interim actions, including Supportive Measures, intended to protect the safety and security of the campus community, address the effects of the reported behavior, and prevent further violations, while the complaint is under review or investigation.

These remedies may include, but are not limited to

- · placing an employee on administrative leave;
- interim actions outlined in the SP 4-30 Student Disciplinary Procedure;
- campus bans/emergency removals;
- referral to counseling and health services or to the Colorado State Employee Assistance Program (CSEAP);
- education to the community;
- altering work arrangements;
- · providing campus escorts;
- implementing contact limitations between the parties (e.g., no contact orders);
- offering adjustments to academic deadlines or course schedules; and/or
- suspending privileges such as attendance at College activities or participation in College-sponsored organizations.

Any campus ban/emergency removal will be implemented only after a determination that the person poses an immediate threat to the physical health or safety of another. Following the completion of the investigation or resolution process, interim actions may be continued or made permanent as deemed necessary.

Rights of Involved Parties: Throughout the civil rights and sexual misconduct resolution process, Complainants and Respondents shall be entitled to the following:

- To be treated with respect by CCCS employees.
- To take advantage of Supportive Measures and other resources, such as counseling, psychological services, and health services.
- To experience a safe living, educational, and work environment.
- To have an advisor of their choice present at any meeting.
- To have access to a Title IX/EO Coordinator, investigator(s), hearing officers/decision-maker(s) for Title IX cases, and/or other individuals assisting with the resolution process who do not have a conflict of interest or bias for or against either party.
- · To receive amnesty for minor student misconduct (such as alcohol or drug violations) that is ancillary to the incident.
- To be free from retaliation.
- · To be informed of the outcome/resolution of the complaint, and the sanctions and rationale for the outcome where permissible.
- To have assistance in contacting law enforcement, if desired.
- To request housing, employment, and/or educational modifications, as deemed appropriate and reasonable.
- To request no further contact with the opposite party, as deemed appropriate, allowable and reasonable.

Faculty Instructor

Title IX continued

Informal Resolution

The Title IX/EO Coordinator, in consultation with the parties, may determine that an informal resolution is appropriate to resolve the reported concerns. The primary focus during an informal resolution remains the welfare of the parties and the safety of the PPCC community, but it does not involve a written investigation report or an opportunity to appeal. An informal resolution may include but is not limited to:

- "The provision of interim or long-term remedial measures;
- Referral to other resolution processes;
- " Training or educational programming for the parties;
- The Title IX/EO Coordinator or a designee serving as a facilitator to discuss the reported concerns with the Complainant and Respondent (either separately or together) and to identify possible resolutions and/or appropriate future conduct; and/or
- Referral to a Disciplinary Authority to further address the reported behavior, as deemed appropriate.

Notice of the allegations and specific Informal Resolution process will be provided to both parties.

At any time during the informal resolution process, the Title IX/EO Coordinator may elect to initiate a formal investigation as deemed appropriate to resolve the matter. The parties can elect to cease the informal resolution process at any time before it concludes and proceed with a formal investigation. The informal resolution process is not available in Sexual Harassment cases involving a student Complainant and an employee Respondent.

Formal Investigation

If a formal investigation is initiated, the Title IX/EO Coordinator shall provide written notice (Notice of Investigation) to the Complainant and Respondent notifying them of the investigation and will assign one or more impartial investigators to conduct an investigation into the complaint. The investigation will include an objective evaluation of all relevant evidence, both inculpatory (incriminating or tending to show responsibility for a violation) and exculpatory (exonerating or tending to negate responsibility for a violation).

Preliminary Investigation Report

Following the fact gathering stage of the formal investigation, the investigator(s) shall issue a Preliminary Investigation Report to the Complainant and Respondent (and their advisors, if applicable) for review. The Preliminary Investigation Report will include relevant facts as gathered by the investigators. At this stage, parties may review upon request all evidence collected as part of the investigation, whether or not it will be relied upon in reaching a determination. The Complainant and the Respondent will have ten (10) calendar days to review and respond to the Preliminary Investigation Report with any changes, clarifications, or questions.

Final Investigation Report

At the conclusion of the fact gathering stage and formal investigation, including any relevant information submitted in response to the Preliminary Investigation Report, the investigator(s) shall issue a Final Investigation Report to the Title IX/EO Coordinator detailing the factual findings and summarizing the relevant evidence.

Upon receipt of the Final Investigation Report, the Title IX/EO Coordinator shall proceed as follows:

For cases involving Sexual Harassment within the United States, the Title IX/EO Coordinator shall initiate a live hearing as described in SP 19-60. If a live hearing cannot be held due to refusal of parties to participate, PPCC reserves the right to address the conduct through the procedures applicable to non-Sexual Harassment/Title IX cases.

Following the hearing, the Hearing Officer will issue a Determination Report to the Title IX/EO Coordinator as to whether or not, based on a preponderance of the evidence, the alleged behavior took place and whether that behavior constitutes a civil rights violation. In reaching this determination, the Hearing Officer must consider all relevant evidence, except for any privileged information (unless waived) or medical records (unless specific, written consent is obtained). If a party or witness does not submit to cross-examination during the live hearing, the Hearing Officer cannot rely on any of their statements in their determination, and may not draw any inferences based solely on a party or witness failing to submit to cross-examination. The Determination Report shall include a summary of the allegations; a summary of the procedural steps in the case; findings of fact supporting the determination, conclusions regarding violation of applicable policies with supporting rationale; any disciplinary steps or remedial measures imposed; and the parties' appeal rights.

For other civil rights cases (non-Sexual Harassment or Sexual Harassment outside the United States), the Title IX/EO Coordinator will obtain a written Determination Report from the investigators as to whether or not, based on a preponderance of the evidence, the alleged behavior took place and whether that behavior constitutes a civil rights violation. The determination shall include a summary of all evidence and information used to reach these conclusions.

Notice of Findings

Once a Determination Report is received (either from the investigator(s) or the Hearing Officer following a live hearing), the Title IX/EO Coordinator shall provide written notice (Notice of Findings) simultaneously to the Complainant and Respondent (and their advisors, if applicable) notifying them of the findings. The Complainant and Respondent shall be advised of their right to appeal, subject to the grounds below, by filing a written appeal with the Title IX/EO Coordinator within ten (10) calendar days of service of the decision.

Appeals for Formal Investigations

In the event of an appeal, the Title IX/EO Coordinator shall perform an initial review to determine if the appeal meets the limited grounds listed below and is timely (filed within ten [10] calendar days, as noted above). If the appeal is found to meet these criteria, the Title IX/EO Coordinator shall forward the appeal to a designated appellate officer, who shall give written notice to the opposing party and provide a suitable time frame for the opposing party to submit a written response to the appeal. The appeal and any responses shall be reviewed by the appellate officer. The party requesting an appeal must show error, as the original finding is presumed to have been decided reasonably and appropriately. The only grounds for appeal are as follows:

A procedural error occurred that significantly impacted the outcome of the decision (e.g., substantiated bias, conflict of interest, or material deviation from established procedures). The written appeal shall specify the procedural error and how it impacted the outcome of the decision.

The findings are not supported by substantial evidence in the investigation report or the report does not articulate a rational connection between the facts found and the decision made. The written appeal shall specify the finding(s) not supported by substantial evidence or for which the report does not articulate

Title IX continued



a rational connection between the facts found and the decision made; or

To consider new evidence, unavailable during the original investigation, that could substantially impact the original finding(s). Any new evidence and its impact must be included in the written appeal.

If the appellate officer determines a procedural error occurred that significantly impacted the outcome of the decision, the appellate officer shall return the complaint to the Title IX/EO Coordinator with instructions to convene a new investigation or the appellate officer shall otherwise cure the procedural error.

If the appellate officer determines the findings were not supported by substantial evidence in the investigation report, the report does not articulate a rational connection between the facts found and the decision made, or new evidence substantially impacts the original finding(s), the appellate officer shall conduct or request appropriate additional steps (such as requesting additional investigation by the investigators) and/or modify the findings accordingly.

Written notice of the outcome of the appeal shall be provided simultaneously to the parties.

Sanctions

Once the appeal process has been exhausted, if the Respondent is found not in violation of policies or procedures outlined herein, the complaint shall be closed with no further disciplinary action. If additional concerns, outside the scope of this procedure, are identified during the course of the investigation, the findings may be shared with appropriate administrative personnel to further address, as deemed appropriate.

If the Respondent is found in violation of policies or procedures outlined herein, the findings shall be provided to the Disciplinary Authority to proceed in accordance with applicable policies:

For classified employees, disciplinary action will be taken pursuant to the applicable State Personnel Rules and Regulations: https://www.colorado.gov/spb For students, disciplinary action will be taken pursuant to BP and SP 4-30, Student Discipline: https://www.cccs.edu/wp-content/uploads/2013/09/SP4-30.pdf Instructors and Administrative, Professional-Technical (APT) employees are at-will under BP 3-10, and may not be subject to additional procedures when issuing sanctions: https://www.cccs.edu/policies-and-procedures/board-policies/bp-3-10-administration-of-personnel/.

Disciplinary Authorities may consider a number of factors when determining a sanction. These factors may include, but are not limited to, the following:

- The nature, severity of, and circumstances surrounding the violation;
- · An individual's disciplinary history;
- · Previous complaints or allegations involving similar conduct; and/or
- · Any other information deemed relevant by the Disciplinary Authority.

The following sanctions may be imposed:

- For students: warning, probation, fines, restitution, denial of privileges, assignment to perform services for the benefit of the PPCC community, reassignment to another class section (including the option for an on-line section), suspension, expulsion, a "Cease Communications" directive, or a "No Trespass" directive.
- For PPCC employees: warning, corrective action, probation, restitution, denial of privileges, suspension, demotion, reduction of pay, termination of
 employment, a "Cease Communications" directive, or a "No Trespass" directive.
- For authorized volunteers, guests, or visitors: warning, probation, denial of privileges, removal from PPCC property, a "Cease Communications" directive, or a "No Trespass" directive.

In addition to sanctions, other action may be taken as deemed appropriate to bring an end to the In addition to sanctions, other action may be taken as deemed violation, to prevent future reoccurrence, and to remedy the effects of the violation.

Student Privacy

The outcome of a PPCC investigation is an educational record of a student Respondent, and is subject to privacy protections under the federal Family Educational Rights and Privacy Act (FERPA), however PPCC observes the legal requirements to disclose the records detailed in SP 19-60.

Outside Reporting - In addition to reporting to PPCC, any person has the right to file a police report. Complainants requiring assistance with this should contact the Title IX/EO Coordinator.

Student Complainants also have the right to make inquiries and/or file a complaint with:

Employee Complainants also have the right to make inquiries and/or file a complaint with:

Office for Civil Rights (OCR) U.S. Department of Education

Cesar E. Chavez Memorial Building 1244 Speer Boulevard, Suite 310 Denver, CO 80204-3582

Telephone: (303) 844-5695 Facsimile: (303) 844-4303 Email: OCR.Denver@ed.gov Web: http://www.ed.gov/ocr

Colorado Department of Regulatory Agencies (DORA) Colorado Civil Rights Division (CCRD)

1560 Broadway Suite 825

Denver, CO 80202

Telephone: (303) 894-2997 Facsimile: (303) 894-7570

Email: dora_CCRD@state.co.us
Web: https://www.colorado.gov/pacific/

dora/civil-rights

United States Equal Employment Opportunity Commission (EEOC)

303 E. 17th Avenue

Suite 410

Denver, CO 80203

Telephone: (800) 669-4000 Facsimile: (303) 866-1085

Web: https://www.eeoc.gov/field-office/

denver/location

Title IX continued



Definitions

Sexual Misconduct is a type of prohibited discrimination based on sex and includes, but is not limited to:

- Sexual Harassment, which may be in the form of Hostile Environment, Quid Pro Quo, Sexual Assault, Dating Violence, Domestic Violence
 or Stalking, as those terms are defined herein.
- Non-Consensual Sexual Contact/Sexual Assault (or attempts to commit same), which is any intentional sexual touching, however
 slight, with any body part or object, by any individual upon any individual, that is performed without consent. Sexual touching includes any bodily
 contact with the breasts, groin, genitals, mouth or other bodily orifice of another individual, or any other bodily contact in a sexual manner. Sexual
 assault also includes any nonconsensual sexual act prescribed by federal or state law, including when the victim lacks capacity to consent.
- Non-Consensual Sexual Intercourse/Rape (or attempts to commit same), which is any sexual penetration, no matter how slight, with any body part or object, or oral penetration by a sex organ of another person, without consent.
- **Dating Violence**, which is violence committed by a person who is or has been in a social relationship of a romantic or intimate nature with the victim. The existence of such a relationship shall be determined based on the reporting party's statement and with consideration of the length of the relationship, the type of relationship, and the frequency of interaction between the persons involved in the relationship. There is no Colorado state law on dating violence; therefore, CCCS abides by the definition used in the Violence Against Women Reauthorization Act (VAWA) of 2013.
 - · Dating Violence is violence and abuse committed by a person to exert power and control over a current or former dating partner.
 - Dating violence often involves a pattern of escalating violence and abuse over a period of time. Dating violence covers a variety of actions, and can include physical abuse, physiological and emotional abuse, and sexual abuse. It can also include "digital abuse", the use of technology, such as smartphones, the internet, or social media, to intimidate, harass, threaten, or isolate a victim.
- **Domestic Violence**, which includes any act or threatened act of violence upon a person with whom the actor is or has been involved in an intimate relationship. Domestic Violence also includes any other crime against a person or property, including an animal or any municipal ordinance violation against a person, or against property, including an animal, when used as a method of coercion, control, punishment, intimidation, or revenge directed against a person with whom the actor is or has been involved in an intimate relationship. C.R.S. 18-6-800.3. Domestic violence further includes felony or misdemeanor crimes of violence committed by a current or former spouse or intimate partner of the victim, by a person with whom the victim shares a child in common, by a person who is cohabitating with or has cohabitated with the victim as a spouse or intimate partner, by a person similarly situated to a spouse of the victim under the domestic or family violence laws of Colorado, or by any other person against an adult or youth victim who is protected from that person's acts under the domestic or family violence laws of Colorado.
 - Domestic violence is a pattern of abusive behavior in a relationship that is used by one partner to maintain power and control over another current or former intimate partner.
 - Domestic violence can be physical, sexual, emotional, economic, or psychological actions or threats of actions that influence another person.
 This includes any behavior that intimidates, manipulates, humiliates, isolates, frightens, terrorizes, coerces, threatens, hurts, injures, or wounds someone.
- **Stalking**, which is directly or indirectly through another person, is knowingly:
 - Making a credible threat to another person and, in connection with the threat, repeatedly following, approaching, contacting, or placing
 under surveillance that person, a member of that person's immediate family, or someone with whom that person has or has had a continuing
 relationship: or
 - Making a credible threat to another person and, in connection with the threat, repeatedly making any form of communication with that person, a member of that person's immediate family, or someone with whom that person has or has had a continuing relationship, regardless of whether a conversation ensues; or
 - Repeatedly following, approaching, contacting, placing under surveillance, or making any form of communication with another person, a
 member of that person's immediate family, or someone with whom that person has or has had a continuing relationship in a manner that would
 cause a reasonable person to suffer serious emotional distress and does cause that person, a member of that person's immediate family, or
 someone with whom that person has or has had a continuing relationship to suffer serious emotional distress. C.R.S. 18-3-602.
 - Stalking is a pattern of repeated and unwanted attention, harassment, contact, or any other course of conduct directed at a specific person
 that would cause a reasonable person to feel fear. Stalking can include frightening communications, direct or indirect threats, and harassing a
 victim through the internet.
 - Stalking also includes engaging in a course of conduct directed at a specific person that would cause a reasonable person to fear for their safety or the safety of others or suffer substantial emotional distress.
- Sexual Exploitation, which occurs when a person takes non-consensual or abusive sexual advantage of another for their own advantage or benefit, or to benefit or advantage anyone other than the one being exploited. Examples include invasion of sexual privacy, prostituting another person, non-consensual recording of sexual activity, going beyond the boundaries of consent, engaging in voyeurism, knowingly transmitting a sexually transmitted infection or disease to another, exposing one's genitals or inducing another to expose their genitals, possession or viewing of pornography on CCCS property or at CCCS activities, or sexually based bullying.
- Hostile Environment occurs when a person is subjected to verbal or physical conduct based on a protected class that is sufficiently severe, persistent or pervasive, and objectively offensive to alter the conditions of a person's employment or unreasonably interfere with a person's ability to participate in or benefit from CCCS educational programs or activities, from both a subjective and objective viewpoint.
- Quid Pro Quo is a type of Sexual Harassment that exists when an employee conditions the provision of an aid, benefit, or service on an
 individual's participation in unwelcome sexual conduct, such as unwelcome sexual advances, requests for sexual favors, or other verbal or
 physical conduct of a sexual nature.



Abbreviation	Definition	Purpose or definition		
PPCC Instructional D	PPCC Instructional Divisions			
CS	Career Start	Educational programs offered to high school students hoping to earn college credit.		
BPS	Business, Public Service, and Social Sciences			
CHTS	Communication, Humanities, and Technical Studies			
ME	Math and English			
MS	Medical Sciences			
NPS	Natural and Physical Sciences			
WD	Workforce Development			
PPCC Service Area Di	ivisions			
Administrative Services (VPAS)	Vice President of Administrative Services	Duane Risse		
Student Services (VPSS)	Vice President of Student Services	Homer Wesley		
Instructional Services (VPIS/VPI)	Vice President for Instructional Services	Interim VPIS - Gary Walker		
PPCC Departments,	Centers, Services			
ACCESSibility Services	Accessibility Services & Instructional Support	Provides support services and accommodations for students with disabilities. (Formerly OASIS)		
A&T	Advising & Testing	Area in which a student can do career exploration, career planning and receive advising concerning appropriate coursework. Provides placement assessment services and make-up testing.		
CAC	Computer Access Center	A computer lab for teaching Assistive Technology (AT) to students with disabilities. Also, a department that provides AT hardware/software accommodations.		
CDC	Child Development Center	College-operated child care center for the children of students and staff members.		
СР	Campus Police	The Department at PPCC charged with the protection of college personnel and students, consisting of sworn police officers with arrest powers.		



Abbreviation	Definition	Purpose or definition
Computer Lab	Open to Students, Faculty, and Staff. Preference given to currently enrolled students.	Available at the Downtown Studio, Centennial, and Rampart Range campuses.
Counseling Center	Counseling Office	Department at PPCC staffed by licensed crisis counselors who see students who are self-referred or referred by staff to deal with crisis situations.
ESL	English as a Second Language	Instructional department of the college that addresses the needs of students for whom English is a second language.
Fitness Center	Centennial Campus	The Fitness Center is a cardiovascular/ weight training facility with computerized spinning bikes, treadmills, elliptical trainers, Adaptive Motion Trainers, Paramount machines, and strength training equipment.
HRS	Human Resource Services	The department at each college that deals with employee records, benefits, etc. AKA the Personnel Dept.
IT (ITSS)	Information Technology (Support Services)	The unit on a campus or at the System office responsible for administrative and educational computing services.
LAC	Learning Commons	Learning Commons provides organized learning clusters, supplemental instruction, review groups and study skills workshops.
Retention	PPCC Retention Services Office	Purpose is to identify, recruit, retain, and empower students representing a diverse and multicultural world and to prepare PPCC graduates to enter a complex, changing global society with competence, confidence and citizenship.
SSS	Student Support Services	A federally funded TRIO program that assists low-income, first generation and disabled adult students with college academics: individual tutoring, & transfer assistance.
Student Life	Helps students get involved in Campus Activities; issues student and faculty ID cards	Coordinates The Grove, Recreation and Sports Programs, Student Activities, Student Clubs and Organizations including Student Government, Student Leadership Development, Multicultural and Special Events, Health and Wellness Programs, and the Graduation Program.



Abbreviation	Definition	Purpose or definition
PPCC Campuses/Facil	ities	
CC	Centennial Campus	
CC Atrium	Open Building Space SE Entrance	Frequently used area for meetings and exhibits.
CC Grove	Student Lounge, Study Area, Free Wi-Fi	Adjacent to Student Life in A-bldg. (A-205, A-207)
CC Meadow	Dining/Snack Area in A-Building, adjacent to food service	Also referred to as "The Meadow"
CC Rotunda	Area Inside A-Building Main (North) Entrance	Open space in floors 1 through 3.
Leadership Suite	Leadership Suite at Centennial Campus	Houses the Business Services Office, Extended Learning Office, PPCC Foundation Office, Institutional Research Office, and Instructional Services Support Team.
CC Learning Commons		Upcoming addition to Centennial Campus facilities; will include the library and other resources.
DTS/DTSC	Downtown Studio Campus	
Student Commons	DTS Student Commons area	
RRC	Rampart Range Campus	
RRC Atrium		Open area inside main entrance
RRC Observatory		
Web Pages, Software	& Software Vendors	
Accuplacer	Community College Placement Test	Placement exam for community college students.
Banner	Banner v8.x administrative software	The Systems & Computer Technology (SCT) administrative software product, which includes Student, Financial, Human Resources and Financial Aid modules.
Benefit Hub	State of Colorado Employee Discount website	Replaces PerkSpot



Abbreviation	Definition	Purpose or definition
Blue [®]	Course evalution system	Software that permits students to evaluate their instructors in an online format. Results are available immediately for faculty review.
D2L	Desire to Learn (Brightspace)	A learning management system adopted by the community college system in FY10 to replace BlackBoard Vista. Software to manage online learning. At PPCC, also referred to as PPCCOnline Campus.
Degree Works [®]	Degree Works	Degree audit software permitting students or staff to determine if a student is meeting or has met the requirements of a degree or certificate.
eRouting	eRouting	Software permitting required forms to be routed electronically for signature and approval instead of using a paper process.
INB	Internet Native Banner	The version of Banner through which college staff enter this software application.
LMS	Learning Management System	Example: Desire2Learn (D2L)
Mimio Technology	Whiteboard Projection Software	Turns ordinary whiteboard projection into interactive projection.
MyPPCC	PPCC Computer System Access Portal	The portal by which students and staff can access institutional and personal information including SSB, email and the college Intranet with a single signon.
OWA	Outlook Web Access	Microsoft product for accessing webbased email mailbox via a web browser.
Portal	Also MyPPCC	Main entrance to PPCC Web services.
PPCC Online Campus	PPCC's D2L environment	Name assigned to all distance education offerings which originate at PPCC; not to be confused with CCC Online.
SSB	Self Service Banner	The version of Banner through which faculty and students enter this software program.
STUDENT	The Student Module	The module in Banner administrative software that replaces SIS: it controls admissions, registration, schedule, transfer, transcripts, grades, honors, discipline, etc.



Abbreviation	Definition	Purpose or definition
SURDS	Student Unit Records Data System	Method for reporting individual student data to CCHE for state-level analysis.
Turnitin TurnitinUK	Academic plagiarism detector	Utilized by teachers and students to avoid plagiarism and ensure academic integrity.
TutorTrac	Web-based session tracking program for students and tutors	
WebEx	Software to support online conferencing and training	PPCC has purchased the WebEx license.
Workflow		Colorado Community College System software.
Acts, Amendments		
ADA / ADAAA	Americans with Disabilities Act	Americans with Disabilities Act Amendments Act of 2008 ("ADA Amendments Act" or "Act"). The Act emphasizes that the definition of disability should be construed in favor of broad coverage of individuals to the maximum extent permitted by the terms of the ADA and generally shall not require extensive analysis.
		The Act makes important changes to the definition of the term "disability" by rejecting the holdings in several Supreme Court decisions and portions of EEOC's ADA regulations. The effect of these changes is to make it easier for an individual seeking protection under the ADA to establish that he or she has a disability within the meaning of the ADA.
		Section 504 is a federal law designed to protect the rights of individuals with disabilities in programs and activities that receive Federal financial assistance from the U.S. Department of Education (ED). Section 504 provides: "No otherwise qualified individual with a disability in the United Statesshall, solely by reason of his or her disability, be excluded from the participation in, be denied the benefits of, or be subjected to discrimination under any program or activity receiving Federal financial assistance"



Abbreviation	Definition	Purpose or definition
CORA	Colorado Open Records Act	The statute that defines what information concerning state agencies and employees is open to the public for review.
FERPA	Family Educational Rights to Privacy Act	Federal statute that protects personal information about students (grades, schedules, etc.) without express written permission.
Perkins	The Carl D. Perkins Vocational Technical Education Act	A federal statute that provides funding to approved CTE programs at the secondary and post-secondary levels in every state.
TITLE IV	Title IV of the Higher Education Act of 1965	The federal statute that defines the requirements for the distribution of Federal financial aid to qualified students in approved institutions of higher education.

Various		
201110, 201120, 201130	Banner academic term designators	201110 is the summer term of 2010, 201120 is the fall term and 201130 is the spring term of the 2010-11 academic year.
60+60	Agreement permitting a cc student to transfer as a junior	CCHE brokered agreements between the community college system and the university sector permitting cc students to transfer as juniors under certain conditions.
AA/AS degrees	Associate of Arts/Associate of Science degrees	Transfer-oriented degrees.
AAS degree	Associate of Applied Science degree	Generally, AGS and AA/AS degrees are transfer-oriented awards while AAS degrees are considered professional-oriented, terminal awards.
Academic Council	Higher Education Academic Council	CAOs from Colorado's HE governing boards who meet with CCHE staff monthly to advise on academic issues.
AGS degree	Associate of General Studies degree	A personalized degree program. It allows the blending of both career, technical, and transfer courses without the constraints of specialization. Transferability of the AGS depends upon the courses taken and the receiving institution.
AMATYC	American Mathematical Association of Two-Year Colleges	



Abbreviation	Definition	Purpose or definition
Appointing Authority	Appointing Authority	Individual with authority to make personnel decisions. At PPCC the appointing authority for all exempt staff is the president; for classified staff it is the appropriate VP.
APT	Administrative Professional Technical Staff	Non-teaching exempt staff of the college in positions related to administration, or of a professional/technical nature.
ASL	American Sign Language	
Banner Catalog	The course catalog in Banner	Replaces CCCNS — this is the master file of all approved courses for the community college System; it is centrally maintained by staff at Lowry.
BIT	Behavioral Intervention Team	A team of individuals across campus who are trained and focused on supporting a safe learning and working environment for the college community.
BP	Board Policy	Policy created by a majority vote of the governing board and binding on all employees of the Board.
C-SEAP	Colorado State Employee Assistance Program	
CAN	College Access Network	Agency within CCHE replacing CSLP (Colorado Student Loan Program).
CCC On-Line	Colorado Community Colleges On- Line	A consortium of the 13 state-system colleges to deliver courses and degree programs via distance education (webbased).
CCCS	Colorado Community College System	The 13 legislatively created community colleges in CO (there are also two stand-alone, local-district community colleges —Aims and CMC).
CCSSE	Community College Survey of Student Engagement	National survey to determine the relationships among students, faculty, staff and the educational institution — how engaged are students with their college?
	Center for Innovation and Entrepreneurism	A collaborative effort of PPCC, UCCS, Colorado College, and the Air Force Academy to provide incentives for recent graduates to stay in the region.
CDHE	Colorado Department of Higher Education	Current name for CCHE with the same statutory charge as CCHE. A department within the Executive Branch of state government.



Abbreviation	Definition	Purpose or definition
CE	Concurrent Enrollment	Statute which permits freshmen through seniors to enroll in college level classes with the tuition often paid by their home school district beginning in 2010.
CE	Continuing Education	
CETL	Center for Excellence in Teaching and Learning	Faculty-directed program of professional development for members of the faculty.
Census	Term Census Date	The calendar day on which 15% of a full term or part-of- term class has been completed. Relates to FTE and COF reporting and college revenue.
CIP	Curriculum and Instructional Practices	Faculty committee with the responsibility of recommending curricular revisions, additions, deletions to the CAO.
Classified	Classified Staff Employee	An employee of the state in a position defined by the Department of Personnel and subject to its rules and regulations.
CLM	College Level Math	
COF	College Opportunity Fund	A funding mechanism for HE in Colorado which replaces the direct general fund appropriation to colleges with an allocation to each student.
COLA	Cost of Living Adjustment	An increase in salary designed to compensate for inflationary increases annually.
ColoMATYC	Colorado Mathematical Association of Two-Year Colleges	
CPM	College Prep Math	
CRN	Course Reference Number	Banner term for the 5-digit number that identifies each course section in the schedule of classes for web-based registration.
CSEC	Colorado Springs Early College	A charter school in Colorado Springs with which PPCC has an articulation agreement to permit high school students to enroll in college classes under a PSEO agreement.
CTE	Career and Technical Education	Programs approved by the State Board to prepare individuals for entry into the workplace.
D4NP	Drop for Non-Payment	Automated drop of students who have not paid or set up an approved payment plan by the semester deadline.



Abbreviation	Definition	Purpose or definition
DSSS	Disabled Student Support Services (TRiO)	A federally funded program that helps students with disabilities, particularly veterans, achieve college goals.
Early Alert	New Student Early Alert System	A committee of deans and directors charged by the president with overseeing enrollment increases and student retention.
EDSEL	Educational Services Leadership	The deans, associate deans and directors within the Educational Services Division at PPCC.
EMT	Enrollment Management Team	A committee of deans and directors charged by the president with overseeing enrollment increases and student retention.
EP	Educational Procedure	Procedures established by CIP or by the VPIS to provide direction in a wide variety of processes from grades to overloads.
Exempt	Exempt Staff Employee	A member of the faculty or APT staff who, by definition, is exempt from the state personnel system.
FAFSA	Free Application for Federal Student Aid	The official application form to be completed by students seeking any form of federal financial aid.
FLAC	Faculty Load and Compensation	
FTE	Full Time Equivalent	The "unit" of measure by which the state provides general fund support to public HE institutions — 1 FTE (annualized) = 30 credit hours.
FY	Fiscal Year	The period July 1 to June 30. Fiscal years are named for the year in which they end.
gtPathways	Guaranteed Transfer Pathways Program	A collection of general education courses which are included in a statewide transfer agreement involving all community colleges and 4-year colleges and universities.
HLC	Higher Learning Commission	The unit within the North Central Association that accredits institutions of higher ed in this region.
Hybrid	Course consisting of a combination of online instruction and face-to-face classes.	Also referred to as "blended" courses.
IPP	Interpreter Preparation Program	
IR	Institutional Research	



Abbreviation	Definition	Purpose or definition
IRB	Institutional Research Board	Group that reviews human subjects research proposals to ensure that the rights and welfare of human subjects used in research studies by any PPCC personnel are protected.
Jingle & Mingle	PPCC Annual Employee Recognition Event	
Kids College	PPCC Program to Expose Middle School Students to Career Opportunities via PPCC CTE Programs	Organized by the Workforce Development Division.
LAB	Class schedule term: activity is Laboratory	Academic labs require two contact hours per week per semester for 1 semester credit to be awarded; CTE labs require 1.5 contact hours/wk/sem for 1 credit.
Leadership Council	College Leadership Council	Council to advise the president on specified matters consisting of faculty, students, classified staff, and APT staff representatives including the Vice Presidents.
LEC	Class schedule term: activity is Lecture	Lecture classes require one contact hour per week per semester for 1 semester credit to be awarded.
LibGuides	Research or Information Guides prepared by PPCC Librarians	Contain information, resources, and multimedia (e.g., videos and images). Cover academic subjects, course-specific information, library and research how-to's, or college organizations' services and resources.
LLB	Class schedule term: activity is Lec/ Lab combination	Lecture/Laboratory class meeting requirements depend on the ratio of lecture to lab in the course.
LWOP or LWP	Leave Without Pay or Leave with Pay	Administrative leave of absence from work (either without or with pay) approved by the appropriate appointing authority per Board or DPA policy.
MHFA	Mental Health First Aid	



Abbreviation	Definition	Purpose or definition			
MVP	Military and Veterans Programs	The instructional area charged with offering college classes on military installations in the college service area and providing assistance to military personnel, veterans, and their dependents in the registration process.			
NADE	National Association for Developmental Education				
NFA	New Faculty Academy	Activities for newly hired faculty including two college classes, workshops, orientation and mentoring.			
No Show	Student no show	A student who has registered for a class, but NEVER attends between the first day of class and the class census date.			
NSO	New Student Orientation	Open group sessions before each semester. Admissions, Student Life, Public Safety, and Financial Aid staff explain more about their services at the group orientation. Same information is also available in an online delivery format.			
Open Entry / Open Exit	Courses designed to allow students to work at their own pace at times that are convenient for them.				
Parley	PPCC Student Journal	Creative non-fiction.			
Pathway Advisor	Program advisor in Career Planning & Advising				
PDW	Professional Development Week	The week immediately prior to the first week of class in both the fall and spring terms. Programs planned by CETL and the president.			
PERA	Public Employees' Retirement Association	Colorado's retirement system for all state employees and public school teachers (excepting Denver Public Schools) and including judicial system employees.			
PLA	Prior Learning Assessment	Credit awarded a student based on portfolio analysis, published guides, or standardized tests such as CLEP. Formerly referred to as CPL.			
PPCC Foundation	Charitable Foundation	Provides financial support (e.g., aid, scholarships) to students and resources to selected programs and projects.			
PRE	Post Retirement Employment	Employment that may be offered to employees in the year following their retirement from PPCC for a period of one year under PERA rules. See HR for details.			



Abbreviation	Definition	Purpose or definition
PTSD	Post Traumatic Stress Disorder	A condition that develops after someone has experienced a life-threatening situation, such as combat, which caused an emotional reaction of intense fear, hopelessness or horror.
Rearrange	PPCC Student Journal	Fiction and poetry.
RETURN TO TITLE IV	Return to Title IV	When a student receiving Title IV funds withdraws during the term, the college must determine the % of funds the student was entitled to receive. The remainder of the award must be returned to Title IV.
ROC	Respect on Campus	Organization committed to educational and awareness efforts pertaining to domestic violence, dating violence, sexual assault, and stalking.
SAB	Student Activities Board	A group of students who plan events just for students.
SBCCOE	State Board for Community Colleges and Occupational Ed	The lay board with statutory authority to govern the state's community colleges. Members are appointed by the governor and confirmed by the Senate.
SCEOC	Southern Colorado Educational Opportunity Center	A federally funded TRIO program that assists low-income and first generation adults with educational needs e.g. Admissions, Financial Aid, Scholarships etc.
SFAC	State Faculty Advisory Council	An advisory committee to the SBCCOE composed of one faculty member from each college. The chair is a non-voting member of the Board.
SVAC	Service members, Veterans Academic Collaborative Bridge	Trains faculty for improved educational support of service members, family members, and veteran students.
TA	Tuition Assistance	
TBI	Traumatic Brain Injury	The result of a hit or violent shake of the head resulting in concussion or closed head injury that can result in serious symptoms.
TCA	The Classical Academy	A charter school in District 20 with a building on the RRC campus. PPCC has 10 classrooms in the east wing of the building.



PPCC Course Abbreviations

AAA	Advancing Academic Achievement	DAN	Dance Dance	HTM	Horse Training Management
ACC	Accounting	DEA DEP	Dental Assisting	HUM HVA	Humanities Heating, Air Conditioning, &
ACT	Automotive Collision	DEP	Deaf Prep Dietetic Technology	пуА	Refrigeration Technology
	Technology	DPM	Diesel Power Mechanics	HWE	Health and Wellness
ADG	Adventure Guide	DRV	Driving Driving		
AEC	Architectural Engineer/	DIV	DITVILIG	IND	Interior Design
	Construction Management	ECE	Early Childhood Education	IPP	Interpreter Prep Program
AGE	Agriculture Economics	ECO	Economics	ITA	Italian
AGY	Agriculture Crops & Soils	EDU	Education	1011	
ANT	Anthropology	EGG	Engineering	JOU	Journalism
ARA	Arabic	EGT	Engineering Graphics	JPN	Japanese
ART ASC	Art Animal Science		Technology	LEA	Law Enforcement
ASE	Animai Science Automotive Service	ELT	Electronics	LIT	Literature
ASE	Technology	EMP	Emergency Management & Planning		2.00.000.0
ASL	American Sign Language	EMS	Emergency Medical Services	MAC	Machining
AST	Astronomy	ENG	English	MAN	Management
AUT	Auto Motorsports Technology	ENV	Environmental Science	MAP	Medical Assist Program
AVT	Aviation Technology	ENY	Energy Technology	MAR	Marketing
		EQM	Equine Management	MAT	Math
BIO	Biology	EQT	Equine Training	MED	Mediation
BTE	Business & Technology	ESL	English as a Second	MET	Meteorology
BUS	Education Business		Language	MGD MOT	Multimedia Graphic Design Medical Office Technology
DU3	Dusiriess	ETH	Ethnic Studies	MTE	Manufacturing Technology
CAD	Computer Aided Drafting	E 4 C	F	MUS	Music
CAR	Carpentry	FAS	Farrier Science	IVIOS	ividale
CCR	College Composition and	FIN	Finance	NRE	Natural Resources
	Reading	FRE FST	French Fire Science Technology	NUA	Nursing Assistant
CHE	Chemistry	FSW	Fire Science Wildland	NUR	Nursing
CHI	Chinese	1 3 4 4	The Science Wildiand		
CIS	Computer Information Systems	GEO	Geography	OSH	Occupational Safety Technician
CNG	Computer & Networking Technology	GER GEY	German Geology	OUT	Outdoor Studies
COM	Communication	GIS	Geographic Information	PAR	Paralegal
CON	Construction Technology		Systems	PED	Physical Education
CRJ	Criminal Justice	HHP	Holistic Health Professional	PHI	Philosophy
CSC	Computer Science	HIS	History	PHO	Photography
CUA	Culinary Arts	HOS	Hospitality	PHY	Physics
CWB	Computer Web-Based	HPR	Health Professional	PHT	Pharmacy Technician



PPCC Course Abbreviations

POS PSM PSY	Political Science Public Security Management Psychology	SOC SPA SWK	Sociology Spanish Social Work	Z00	Zoo Keeping
REC	Recreation	THE	Theater		
RTE	Radiologic Technician	TRI	Translation and Tourism		
RTV	Radio and Television				
RUS	Russian	WEL	Welding		
		WQM	Water Quality Management		
SCI	Science				



lotes:	